

Military Catalog



We've moved!

For nearly 25 years, KITCO Fiber Optics made their home at 5269 Cleveland Street in the heart of downtown Virginia Beach.



In 2022 we started a new chapter in the Norfolk Industrial Park. Please enjoy a few pictures of our new (new to us) location at 1151 Azalea Garden Road.





Sales, Engineering, Purchasing and Accounting



SRC





Conference Room



Front Entrance



Training Break Room



Training Classroom



Hallway





Our Mission

Our mission is to be the leading provider of fiber optic connectorization products, training and services to the military and commercial communications industry. We will do this by exceeding our customer's expectations for service, quality and responsiveness in a way that also benefits our employees, our suppliers and our community. KITCO Fiber Optics will design and deliver products and provide services at the highest standards in our industry, and we will strive to continually improve our business processes to provide our customers a level of service that consistently meets or exceeds expectations.

Contents	Page
Aviation	
Commercial Fiber Optic Termination Kit	5
Military and Commercial Fiber Optic Termination Kit	6
Elio Fiber Optic Termination Kit	7
FiberChek2 Inspection and Cleaning Kit	8
Epoxy Curing Ovens	9
Epoxy Curing Adapters	9
Epoxy and Adhesives	10
Preparation Tools	10-11
Installation Tools/Cleaning Tool	11
Cleaning Kits	12-13
Inspection Tools	13
Test Equipment	14-15
Reference Cables (AMQJs)	16
Blown Optical Fiber (BOF)	
Support Kit/Duct Testing Kit	17
Casualty Restoration Kit	18
Accessories	19-21
Fusion Splice Trays, Holder, and Protection Sleeves	21
Ground Tactical (TFOCA®)	
Universal Splice Kit	22
Termination/Fusion Splice Kit	22
Military/Commercial Termination Kit	23
Military/Commercial Inspection, Cleaning, and Test Kit	23
Inspection, Termination and Support Tools	24-26
Consumables	26-28
Pigtail Assemblies and Test Equipment	28
High Quality Jumpers (HQJ)	29
High Quality Launch Cables (HQLC)	29

Contents	Page
Pierside Connectivity	
Connectors/Dust Caps/Accessories	30
Umbilical Reel Assemblies	31
Termination and Upgrade Kits	32
LS/PM and MQJ Sets	33
Cleaning Kit	34
Consumables Kit	34
OTLS/MQJ Test Cable Kit	34
Shipboard	
Navy Submarine Kit (NAVSEA Drawing# 7085185)	35
Combination Kit	36
Multi Terminus Kit (NAVSEA Drawing# 6872813)	37
Single Terminus Kit (NAVSEA Drawing# 6872811)	38
Termination Kit Add-On Modules	39
Fusion Splice BackPack Kit	4(
Fusion Splicer and Accessories	4
nspection and Cleaning Kit	42
Curing Products	43
nspection Tools	44-4(
Termination Tools	47-48
M28876 Termination Tools	48-49
Rotary Mechanical Splice Tools	49-50
Preparation Tools	51-53
Safety Materials	53
Safety Kit	53
Polishing Tools/Plates/Pads	54
Polising Films/Adhesives	55-56
Syringes and Needle Tips	50
Cleaning Products	56-58
NAVSEA Approve Consumables Kits	58
Consumables	58-60
Neasurement Quality Jumpers	61-63
Measurement Quality Jumper Test Set	64
Testing Equipment	65-66
MQJ Connectors	67-7
M29504/14 and M29504/15 Termini	72
Nil-Spec ST Connectors and Adapters, and Dust Caps	73
Navy Approved COTS ST Connectors and Adapters	73
COTS Termini and Crimp Sleeves	74
Navy Approved COTS SC and LC Connectors	74
COTS SC and LC Adapters	7
WidgCo Feedthru Strain Relief (WFSR)	75
Services and Training	
Technical Services	70

- **Technical Services** 76 Training 76
- KITCO Fiber Optics is ISO 9001:2005 and AS9100D • certified and attests to the quality of products listed in the catalog. We have made every effort to ensure that the information is accurate. However, we accept no responsibility for any errors or omissions, and we reserve the right to modify design, characteristics at any time without obligation.



TFOCA If[®] is a trademark of Amphenol Fiber Systems International

Product images are not to scale.



KITCO Fiber Optics is a leading provider of fiber optic connectorization products and consulting services to the military and commercial communications industry. We are recognized within the defense industry as fiber optic connectivity experts, and for more than 20 years have customized our products and services to meet strict military standards.

We are proud to announce that we are now AS9100: D Certified!



Tools and Tool Kits

- Shipboard MIL-C-83522/16 and MIL-PRF-28876 Connector; MIL-PRF-29504/14 and MIL-PRF-29504/15 Termini
- Aviation MIL-DTL-38999 Connector, MIL-PRF-29504/04 and MIL-PRF-29504/05 Termini
- TFOCA II[®] Connector Termination and Fusion Splicer Kits
- Pierside Connectivity, MIL-PRF-28876 and MIL-83522/16 Connector
- BLOLITE[®] Shipboard Blown Optical Fiber







KITCO's Virginia Beach location is AS9100D /ISO 9001:2015 Certified

Training

- Certified NAVSEA Military/Shipboard
- Certified Aviation Training
- TFOCA II[®] Ground Tactical Fiber
- Pierside Connectivity
- Certified BLOLITE[®] (BOF) Training Course
- **ETA FOI/FOT Certification Training**
- NAVSEA Certified Cableway Training
- NAVSEA Certified Circular Copper Connector Training

Technical Services

- Termination of BOF/Conventional MIL-PRF-85045 Cables
- Termination of M28876, M83522/16, M29504
- Termination of M38999 and M29504/04/05
- Testing and Troubleshooting
- Certification/License for BOF
- System Repair
- INSURV Inspections

Custom Cable Assemblies

- Measurement Quality Jumpers (MQJs)
 - Aerospace Measurement Quality Jumpers (AMQJs)
- MIL-PRF-28876 Connector; TFOCA II[®], Hermaphroditic, ST, FC, SC, LC, MIL-DTL-38999
- MIL-STD-2042C

Aviation Termination Kits



AVIATION



Commercial Aviation Fiber Optic Termination Kit Part# 0741-8000

The 0741-8000 Aviation Termination Kit is a multi-purpose kit designed to accommodate commercial air transport fiber optic connectors. This kit can be configured to work with specific aircraft platforms, and contains the single temperature (90° C) epoxy curing oven.

This kit will allow the technician to terminate and install the following connectors/termini:

- ARINC 801 Termini
- EN-4531 (ARINC 801) Termini
- M29504/04 Pin Termini, 1.6mm
- M29504/05 Socket Termini, 1.6mm
- ST Style Connectors
- SC Connectors
- LC Style Connectors
- ARINC 801 Circular Connectors
- ARINC 801 Rectangular Connectors
- M38999 Connectors



Aviation Termination Kits



Military and Commercial Aviation Fiber Optic Termination Kit Part# 0741-8001

The 0741-8001 Military and Commercial Aviation Fiber Optic Termination Kit is a multi-purpose kit designed to accommodate military and commercial fiber optic connectors. This fiber optic kit will terminate most fiber optic connectors found onboard the aircraft. The 0741-8001 kit contains our programmable epoxy curing oven that allows for a scheduled ramp cure profile. This kit can also be configured to work with specific aircraft platforms.

This kit will allow the technician to terminate and install the following connectors/termini:

- ARINC 801 Termini
- EN-4531 (Appendix C) Termini
- M29504/04 Pin Termini, 1.6mm
- M29504/05 Socket Termini, 1.6mm
- ST Style Connectors
- SC Connectors
- LC Style Connectors
- ARINC 801 Circular Connectors
- ARINC 801 Rectangular Connectors
- M38999 Connectors



Aviation Termination Kits



AVIATION

Elio Fiber Optic Termination Kit Part# 0741-8005

The 0741-8005 Elio Fiber Optic Termination Kit was designed with input from the Commercial Aviation Transport Industry. This fiber optic kit is designed to terminate the Souriau Elio terminus (EN 4531) for installation into circular and rectangular aerospace connectors.

This kit contains the following items:

- Programable Oven
- Epo-Tek[®] 353ND Epoxy
- All required Polishing Films
- 2.50mm Carbide Tungsten Polishing Puck
- 200X Handheld Microscope
- All required termination tooling
- Insertion/Extraction Tools for the Elio Terminus



Aviation Inspection and Cleaning Kit



Fiber Optic FiberChek2 Inspection and Cleaning Kit Part# 0741-8010

The 0741-8010 Aviation Fiber Optic Handheld Inspection and Cleaning Kit, which contains a VIAVI FBP-HD4i display and FBP-P5000i probe was designed with input from the Commercial Aviation Transport Industry. This fiber optic kit is designed to clean and inspect most common types of fiber optic connectors found onboard the aircraft.

This kit will allow the technician to inspect and clean the following connectors/termini:

- M38999 Connectors
- ARINC 801 Circular Connectors, 1.25mm
- ARINC 600 Rectangular Connectors, 1.25mm
- ARINC 801 Rectangular Connectors, 1.25mm
- Quadrax Size 8 Connectors
- ARINC 801 Termini, 1.25mm
- EN 4531 Termini
- M29504/04 Pin Termini, , 1.6mm
- M29504/05 Socket Termini, 1.6mm
- ST/SC/LC Connectors



AVIATION

Aviation Epoxy Curing Ovens

16-Port Dual Epoxy Oven

This epoxy oven comes with two 8-port heater blocks and is perfect for heat curing epoxies. It is factory set at 90°C for proper curing.

Preform Reflow Oven

The 0741-1110 reflow oven was designed specifically for reflowing preform epoxy. The oven is used primarily for the stainless steel ruby jeweled M29504/04, 1.6mm, and M29504/05, 1.6mm, termini.

Programmable Curing Oven Assembly

KITCO Fiber Optics designed this oven to allow soaking time and temperature selection for various industry epoxies. The SAE standard recommends curing fiber optic connectors in a programmable oven when building outside of a pressure bulkhead (i.e. - The build is subject to the temperature and pressure changes of an aerial platform during flight.) Ramping of the epoxy will result in a more robust cure for such an environment.

The assembly contains the following:

- Programmable Oven
- Oven Heater Block
- 1.6mm Cure Adapters for M29504/04 and M29504/05 Termini
- Cable Stand Post
- Cable Stand Ring
- Cable Clamps



M29504/04 and M29504/05 ARINC 801 Cure Adapter ST Cure Adapter NSN# 5935-01-591-3829 NSN# 5935-01-646-6508 NSN# 6070-01-420-0551

Part# 0700-9140

Part# 0741-1110

Part# 0721-1305

Part# 0721-1125 Part# 0700-1456 Part# 0700-1450

0721-1125				
-	0721-	1120	-	
1000		10.0	_	

New

0700-1456



0741-1110




0700-9140

CAUTION HOT

00000000

TTTTT

0721-1305



Aviation Epoxy and Adhesives

0700-5020

0700-5510



0700-5520



3300-6005







0700-5122



Part# 0700-3340

0700-3340

Threadlocker Adhesive NSN# 8030-01-055-6126

The 0700-5020 adhesive is specifically used to secure the M29504/05 socket metal alignment sleeve to the termini after polishing of the endface is completed. If this step is not performed, the alignment sleeve will unscrew while inserting and removing the terminus from the M38999 connector.

Fast Cure Epoxy

NAVAIR NA01-505-4 manual recommends the technician apply this fast cure epoxy to the base of the Kevlar[®], thus preventing "wicking" of the epoxy from the rear of the M29504/04, 1.6mm, and M29504/05, 1.6mm, termini and under the outer jacket.

Epo-Tek[®] 353ND Epoxy

This is a two–component, room temperature curing epoxy adhesive. The system will cure at temperatures as low as -18° C (0° F) and has a convenient mix ratio, and excellent cohesive strength.

Aviation Preparation Tools

Epoxy Mixing Dish

Mixing dishes are a clean convenient way to mix otherwise messy epoxies, specifically for application with our 0700-5120, Front Injection Tool,

Stainless Steel Polishing Puck NSN# 5120-01-588-2945

This polishing puck will allow the technician to polish 1.6mm termini, M29504/04 pin and M29504/05 socket .

Epoxy Pipette Front Injection Tool for ARINC 801/Luxcis Termini

This adjustable pipette is used to inject a precise amount of epoxy into the tip of the ARINC 801 termini ferrule. The ARINC 801 termini requires injecting the epoxy from the front, as rear injection will lock up the internal spring and render the termini useless. This front injection tool comes with 25 pistons and capillaries. Replacement boxes of 50 pistons and 50 capillaries are available.

Pistons and capillaries (50 of each per box) Part# 0700-5122

Scriber Pick Tool

This pick tool is adapted to segregate the individual strands of aramid yarn when terminating loose structured fiber.



Call 1.757.518.8100 or visit www.kitcofiberoptics.com 1151 Azalea Garden Road, Norfolk, VA 23502 - Fax 1.757.518.9700

Part# 0700-5520

Part# 0700-5510

Part# 0700-5020

Part# 3300-6005

Part# 0721-1530

Part# 0700-5120

AVIATION

Aviation Preparation Tools

Cable Clamp

Part# 0721-1123



This tool was adapted from the medical community to be used as a quick and convenient alternative to the Hardman Double/Bubble[®] in securing an unterminated fiber in the stripping process.

Aviation Installation Tools

Insertion/Extraction Tools

Use to insert and extract rear release M29504/04, 1.6mm, and M29504/05, 1.6mm, Souriau Elio (EN4531), and the ARINC 801 termini. These tools have either plastic or metal tips.

M29504/04 and M29504/05, ARINC 801 Insertion Tool (metal) M29504/04 and M29504/05, ARINC 801 Ins/Ext Tool (metal) Souriau Elio Ins/Ext Tool (plastic) M29504/04 and M29504/05, ARINC 801 Extraction Tool (metal) M29504/04 and M29504/05, ARINC 801 Ins/Ext Tool (plastic) M29504/04 and M29504/05, Termini Assist Removal Tool (Delrin) NSN# 5120-01-578-3510

Part# 0721-1120 Part# 0721-1121 Part# 0721-1124 Part# 0721-1130 Part# 0721-1140 Part# 0721-1150

The 0721-1150 Termini Assist Removal Tool is specifically designed to assist the technician extracting a termini by gently pushing the pin or socket termini from the front up over the internal locking ring while using the extraction tool which greatly reduces stress created at the point between the termini and the cable assembly.



KITCO has designed a cleaning tool to be used exclusively on the F-35 Joint Strike Fighter Platform. This long reach tool is needed to clean MTP connectors located in the back of the chassis of the aircraft.

MTP Cleaning Tool w/Lanyard Replacement MTP Adapter Cap w/Lanyard Assembly

Part# 0700-5381 Part# 0700-5455



Aviation Cleaning Kits

KITCO's fiber optic cleaning kits are designed to clean many styles of termini and connectors. Choose from five different kits depending on which connector/termini you are cleaning.

Master Cleaning Kit for 2.50mm, 2.00mm, 1.60mm, and 1.25mm ferrulePart# 0741-6000Cleaning Kit for 2.50mm ferrulePart# 0741-6001Cleaning Kit for 2.00mm ferrulePart# 0741-6002Cleaning Kit for 1.60mm ferrulePart# 0741-6003Cleaning Kit for 1.25mm ferrulePart# 0741-6003Cleaning Kit for 1.25mm ferrulePart# 0741-6004



0741-6003

0741-6004





Aviation Inspection Tools

Video Display w/Probe

Viavi's FBP-SD4i SmartClass™ Video Inspection Kit integrates fiber inspection and test into an efficient solution that promotes fiberhandling best practices and gives technicians flexibility and performance in one easy-to-use device.

Key features are:

- 3.5" touch screen display (FBP-HD4i)
- 200/400x Video Probe (FBP-P5000i)
- Store all fiber inspection and test results on board
- Easily generate fiber certification reports
- Automated pass/fail analysis for fiber inspection and test
- Tips include: Universal 1.25 and 2.5mm, SC, LC



The following tips to be used with our FBP-SD4i, 0700-8640 Backplane Video Inspection Kit, 0700-8625 Video Probe, 0741-8010 Aviation Fiber Optic Inspection and Cleaning Kit and 0741-8015 Fiber Optic Inspection and Cleaning Kit:

Viavi M29504/14 (pin) Video Probe Tip Viavi M29504/15 (socket) Video Probe Tip Viavi ST Bulkhead Video Probe Tip Viavi SC Bulkhead Video Probe Tip Viavi LC Bulkhead Video Probe Tip Viavi Universal 1.25mm Patch Cord Video Probe Tip Viavi Universal 2.50mm Patch Cord Video Probe Tip Viavi M29504/04, 1.6mm (pin) Video Probe Tip Viavi M29504/05, 1.6mm (socket) Video Probe Tip Viavi Quadrax (pin) Video Probe Tip Viavi Quadrax (socket) Video Probe Tip Viavi Standard Barrel Assembly Video Probe Adapter Viavi Narrow Barrel Assembly Video Probe Adapter

Part# 0700-8644 Part# 0700-8645 Part# 0700-8646 Part# 0700-8647 Part# 0700-8655 Part# 0700-8656 Part# 0700-8657 Part# 0700-8659 Part# 0700-8660 Part# 0700-8672 Part# 0700-8673 Part# FBPP-BAP1 Part# FBPP-BAP3



0700-8644

0700-8646



0700-8647



0700-8655



0700-8656

0700-8659















Always INSPECT (and clean) before you CONNECT!!

AVIATION

Commercial Aviation Test Equipment

Quad Optical Power Meter

Part# 0705-5520

Part# 0705-5522

Part# 0705-5512

The 0705-5520 optical power meter is a rugged, high quality, general-purpose instrument suitable for many fiber optic measurement applications. Paired with LED or laser sources, this optical power meter is ideal for insertion loss testing of multimode and singlemode fiber optic connectors. This power meter can be also used for link loss testing of uninstalled cable harnesses. The 0705-5520 simplifies output power measurements of transmitters and other light sources. The four calibrated wavelengths, indium-gallium-arsenide (InGaAs) photo detector, and wide dynamic range make it suitable for measuring the output of both LED and laser based transmitters. In addition, a broad range of Snap-On Connector (SOC) adapters for both industry standard fiber optic connectors and many less common types, makes this power meter an indispensable tool for aerospace technicians. An ST adapter comes stand with this meter. SOC adapters available separately.

Dual LED Source

Paired with the 0705-5520 optical power meter, the 0705-5522 is a LED source for testing the insertion loss of multimode fiber and connectors. With output at 850 /1310nm, this source is used with an optical power meter for dual wavelength link loss testing of installed cable plants. The 0705-5522 can be fitted with precision ST, FC or SC connector adapters which ensure maximum accuracy and repeatability when performing critical measurements on fiber optic systems. An ST adapter comes stand with this source. When ordering, please specify desired connector type. Call KITCO for more details.

Dual Laser Source

Paired with the 0705-5520 laser source the 0705-5512 facilitates certification of aircraft harnesses and installed fiber optic links. The 0705-5512 provides dual 1310/1550µm output for fiber applications . This source can be fitted with precision ST, FC or SC connector adapters which ensure maximum accuracy and repeatability when performing critical measurements on fiber optic systems. An ST adapter comes stand with this source. When ordering, please specify desired connector type. Call KITCO for more details.

Light/Laser Source and Power Meter Adapters

ST Adapter for Light/Laser Source	Part# 0705-5563
ST Adapter for Power Meter	Part# 0705-5564
SC Adapter for Light/Laser Source	Part# 0705-5561
SC Adapter for Power Meter	Part# 0705-5562
LC Adapter for Light/Laser Source	Part# 0705-5567
LC Adapter for Power Meter	Part# 0705-5568









Call **1.757.518.8100** or **visit www.kitcofiberoptics.com** 1151 Azalea Garden Road, Norfolk, VA 23502 - Fax 1.757.518.9700

Military Aviation Test Equipment Compliant w/MIL-STD-461E

Quad Optical Power Meter w/EMI Shielding Part# 0705-5525

The 0705-5525 optical power meter is an easy to use, rugged, high quality, general-purpose instrument suitable for military use as the enhanced EMI performance complies with MIL-STD-461E, Method RS103 and tested to 190 V/m. Paired with LED or laser sources, this optical power meter is ideal for insertion loss testing of multimode and singlemode fiber optic connectors. This power meter can be also used for link loss testing of uninstalled cable harnesses. The 0705-5525 simplifies output power measurements of transmitters and other light sources. The four calibrated wavelengths, 1mm indium-gallium-arsenide (InGaAs) photo detector and wide range dynamic wavelengths make it suitable for measuring the output of both LED and laser based transmitters. In addition, a broad range of Snap-On Connector (SOC) adapters for both industry standard fiber optic connectors and many less common types, makes this power meter an indispensable tool for aerospace technicians. An ST adapter comes stand with this meter. SOC adapters available separately.

Dual LED Source w/EMI Shielding

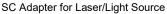
Paired with the 0705-5525 optical power meter, the 0705-5535 is designed for military use as the enhanced EMI performance complies with MIL-STD-461E, Method RS103 and tested to 200 V/m. With output at 850nm and 1300nm, this source is used with an optical power meter for dual wavelength link loss testing of installed cable plants. The 0705-5535 is fitted with precision ST, FC or SC connector adapters which ensure maximum accuracy and repeatability when performing critical measurements on fiber optic systems. An ST adapter comes stand with this source. When ordering, please specify desired connector type. Call KITCO for more details.

Dual Laser Source w/EMI Shielding

Paired with the 0705-5525 optical power meter, the 0705-5545 is designed for military use as the enhanced EMI performance complies with MIL-STD-461E, Method RS103 and tested to 200 V/m and facilitates certification of aircraft harnesses and installed fiber optic links. The 0705-5545 provides dual 1310nm and 1550nm output with SAE AS062 launch profile for fiber applications per SAE aerospace standard ARP5061. This source is fitted with precision ST, FC or SC connector adapters which ensure maximum accuracy and repeatability when performing critical measurements on fiber optic systems. An ST adapter comes stand with this source. When ordering, please specify desired connector type. Call KITCO for more details.

Light/Laser Source and Power Meter Adapters

ST Adapter for Power Meter ST Adapter for Laser/Light Source SC Adapter for Power Meter











Part# 0705-5535





Aerospace Measurement Quality Jumpers

KITCO Fiber Optics now offers a solution for testing fiber optic cable harnesses utilizing the MIL-DTL-38999 connectors and rectangular connectors. Until now, reliable Aerospace Measurement Quality Jumpers (AMQJ), or reference cables, were not available to test aerospace fiber optic cables. KITCO's AMQJs are designed to duplicate the mating forces of two mated aerospace fiber optic cables, just as they would be installed on the aircraft platform.

KITCO's multi-channel AMQJs utilize a universal key to allow testing of any keying configurations that may be encountered. Our AMQJs are available in both the standard plug connectors with M29504/04, 1.6mm, pin and standard receptacle connectors with M29504/05, 1.6mm, socket termini. KITCO can also manufacture the plug connectors with socket inserts and receptacle connectors with pin inserts. Another design feature allows us to repair and/or replace individual strands, thereby eliminating a total replacement of the AMQJ and saving time and money.

The table below lists KITCO's standard AMQJ configurations. KITCO Fiber Optics specializes in developing and manufacturing custom AMQJs for most types of aerospace connectors, and we can work with you to develop the correct type of AMQJ for any platform application. Please call us for additional details!

KITCO Part# Item Description*

Length

NOTE: Not all connector types are listed. Any of the above part numbers can be customized to meet your specific interface and length requirements, please call for details.

*Unless otherwise noted, all multichannel receptacle assemblies come standard with sockets and all multichannel plug assemblies come standard with pins.

Address!

Blown Optical Fiber Kits

BLOLITE[®] Support Kit for Shipboard Blown Optical Fiber Part# 0745-1010

BLOLITE[®] is a trademark of Brand-Rex Ltd. And used under license

The 0745-1010 Shipboard BLOLITE[®] Support Kit contains all the tools needed to support the actual blowing of shipboard blown optical fiber. This kit enables the installer to switch out inlet guides, as well as test the Microduct. Specialty wrenches, sign-off sheets, cleaning wires, tube cutters, duct test head, and a new and improved SpadeLok™ Duct Connector Tool is included in this support kit. All tools are protected in a rugged, custom carrying case.

This kit contains the following items:

- Adjustable Wrench
- Tube Cutters (5mm and 8mm)
- Jacket Strip Tool
- Side Cutters
- Safety Glasses
- Hex Wrenches (3 mm and 5mm)
- Duct Test Head
- 8mm Blowing Output Connector
- End Duct Trap
- Flexible Air Hose

.. and many more



BLOLITE[®] Duct Testing Kit for Shipboard Blown Optical Fiber Part# 0745-1020

BLOLITE[®] is a trademark of Brand-Rex Ltd. And used under license

The 0745-1020 Duct Testing Kit contains all the tools needed to set up the new Air Supply Conditioning Unit and to test the pressurized duct for leaks and blockage. Wrenches, tube cutters, duct test head, projectiles, remote end duct connectors and all support tools for 8mm and 5mm are included. All tools are protected in a rugged custom carrying case.

This kit contains the following items:

- Adjustable Wrench
- Sign Off Sheets
- Side Cutters
- Tube Cutters (5mm and 8mm)
- Duct Test Head
- End Duct Trap
- Flexible Air Hose
- Blowing Output Connectors (5mm and 8mm)
- Projectiles (2.5mm and 4.5mm)
- ACU Blowing Hose Head
- Spadelok Duct Connector Tool

..and many more





Casualty Restoration Kit Navy Shipboard Fiber Optic Kit (Emergency Repair Kit for 8mm, 7 Tube Shipboard Multiduct, Blown Optical Fiber) Part# 0701-8000 NAVSEA Drawing# 7344573 NSN# 6080-01-659-2034

The 0701-8000 Shipboard Casualty Restoration Kit is designed to enable the installer to quickly restore a completely severed section of BOF (Blown Optical Fiber). Eight (8) 100 foot jumpers of low smoke, zero halogen duplex shipboard COTS (Commercial off the Shelf) jumpers are included in the Shipboard Casualty Restoration Kit. These jumpers have M83522 ST connectors pre-installed on both ends to allow the technician to simply "plug and play." In a case where Blown Optical Fibers have been severed this kit includes 2 furcation units and all tools necessary to install these units to prepare the blown fiber for connectorization. Light Crimp Plus connectors and coupling adapters are also included as well as all appropriate connectorization tools. A rugged custom carrying case with shoulder strap protects all components and tools.

This kit contains the following items:

- LightCrimp Plus Tools
- 100 ft LSZH Duplex Singlemode Jumpers
- 100 ft LSZH Duplex Multimode Jumpers
- 8-Channel Furcation Unit
- LightCrimp Plus Connectors
- Headband Light
- Visual Fault Locator (VFL)
- Safety Glasses

... and many more



Blown Optical Fiber Accessories

Straight Tube Coupler

This coupler features locking collars to prevent accidental disconnection and is installed onto 8mm Microduct tubina.

NSN# 6060-01-528-0633 8mm 5mm

Part# 0745-2350 Part# 0745-2340

Part# 0745-2352

Part# 0745-2355

8mm T Coupler NSN# 6060-01-552-8215

This coupler also features locking collars to prevent accidental disconnection and is used to check the pressure when blowing the optical fiber. Maximum operating pressure is 10 bar (g) or 145 psi.

8mm - 5mm Reducer

It is necessary, when transitioning from 8-millimeter to 5-millimeter tubing to perform fiber blowing operations prior to attaching 5-millimeter tubing to blow paths. The 5-millimeter tube is used only to permit transition for improved routing and immediate termination inside the splice tray. This transition shall take place in protective enclosures (FOICB).

Tube End Plug

8mm

Tube End Plugs fit securely into the 8mm Duct Connector to prevent contamination after Microduct are installed.

NSN# 4730-01-561-4180

SpadeLok[™] 5mm/8mm Duct Coupling Tool The 0745-2280 SpadeLok™ Duct Connector Tool is a precision tool designed for locking and removing the Duct Connectors onto the BLOLITE[®] Microduct. By wedging the SpadeLok™ between the housing of the connector and the collet, the installer guarantees that the connector is tight and secure. To remove the

Duct Connector, simply turn the tool around and use it to push the collet in to release the Microduct.

Blowing Output Adapter

Blowing Output Adapters allows the installer to interface between the Duct Test Head and the Microduct.

5mm Blowing Output Adapter 8mm Blowing Output Adapter NSN# 6060-01-652-8391

Duct Test Head

The 0745-2100 Duct Test Head interfaces between the Air Supply Conditioning Unit and the Microduct. Shut-off valves allow the installer to control the flow of air and a pressure gauge allows the installer to monitor the pressure being applied. This requires the Blowing Output Adapter, 0745-2120.

Remote End Duct Projectile Trap, 8mm

This device attaches to the far end of the Microduct. A shut-off valve stops the flow of air to allow the installer to pressure test the duct. When the valve is opened, a fiber optic projectile can be blown through the Microduct to check for a blockage. A removable reservoir safely catches the projectile.



Call 1.757.518.8100 or visit www.kitcofiberoptics.com 1151 Azalea Garden Road, Norfolk, VA 23502 - Fax 1.757.518.9700



0745-2350

0745-2340

4- 4

0745-2352

0745-2355

0745-2280



0745-2110



0745-2120













Part# 0745-2100

Part# 0745-2135

Part# 0745-2110

Part# 0745-2120



Part# 0745-2335

Blown Optical Fiber Accessories

Tube Cutters/Jacket Slitter

The BOF Tube Cutters are specially designed to cut the Microduct at a 90° angle, which is necessary for duct connector installation. BOF Tube Cutters are available for 5mm and 8mm cable.

5mm Tube Cutter 8mm Tube Cutter Replacement Blades for 0745-2300 and 0745-2310 5mm and 8mm Tube Cutter Replacement Blades for 0745-2315

Our 0745-1245 Jacket Slitter is design to slit the jacket for the 7-way BOF tubing, M85045/25-01E.

Jacket Slitter 1.0" - 1.4"







Air Blown Test Valve Assembly

KITCO's Air Blown Test Valve Assembly is composed of an 8mm, ten inch long, clear tube with an air valve on one end. Simply install the Microduct "tee" coupling and attach the Microduct Air Gauge, 0745-2145, to the air valve to check the Microducts' internal air pressure.

Microduct Digital Air Gauge

Part# 0745-2145

Part# 0700-5065

Part# 0745-2155

KITCO's digital air gauge simplifies testing air blown Microduct. Our gauge reads up to 160 psi in increments of 0.50 psi. Used with our 0745-2155 Air Blown Test Valve Assembly, testing air blown microducts is a breeze.

*Sealant Tape NSN# 5970-01-286-7457

This tape is used to seal around the optical fibers inside the tapered tube plug. *This tape is packaged in a 300" roll however is it sold in 1" x 1/16" thick pieces.


Tapered Tube Plugs

Tapered tube plugs are used to hold the optical fibers in place when attaching furcation units to the blown fiber microduct

8mm Tapered Tube Plug 5mm Tapered Tube Plug

Inlet Guides

New



fiber reels and guide the fibers onto the tractor belts where they are pushed into the pressure chamber before being routed into the cable microducts. The inlet guides come in sizes ranging from 4 to 12 ports.

4-Fiber Inlet Guide 8-Fiber Inlet Guide **12-Fiber Inlet Guide** Part# 0745-2180 Part# 0745-2190 Part# 0745-2195





0745-2155





0700-5065



0745-2325



0745-2324

0745-2180

0745-2195

Part# 0745-2325

Part# 0745-2324







BLOWN OPTICAL FIBER (BOF)

Blown Optical Fiber Accessories

Duct Testing Projectiles

These projectiles are used to ensure BOF tubes are clear and free of any obstructions. The 4.5mm projectile is used for the initial test and the 2.5mm projectile is used to clear the 4.5mm projectile if it is stuck inside the BOF tube.

4.5mm Projectile (100 per pkg) 2.50mm Projectile (100 per pkg)



Blown Optical Fiber Furcation Units

KITCO Fiber Optics manufactures U.S. Navy Shipboard approved furcation units. These units consist of low smoke, zero halogen 2.4mm furcation tubing that surrounds Kevlar® and a 650mm (ID), 900mm (OD) hollow tube. One end of the unit is strain relieved with polyethylene tubing, shrink tubing and an aggressive epoxy. An 8mm BOF (Blown Optic Fiber) tube is also epoxied inside the shrinkable tubing to allow the installer to couple the furcation unit with the existing duct work. After sliding the 500mm Blown Optical Fiber down the hollow tube, the installer can utilize the Kevlar® and jacket to properly connectorize shipboard ST and/or SC connectors in accordance with MIL-STD-2042C. Immediately available in a 4 fiber, 2 meter configuration, 8 fiber, 2 meter and 3 meter configurations, and 12 fiber 1.8 meter configuration Limited configurations available upon request.

4 fiber, 2 meter 8 fiber, 2 meter 8 fiber, 3 meter 12 fiber, 1.8 meter

NSN# 6080-01-525-1214 NSN# 6080-01-525-1216

Part# 0705-8120 Part# 0705-8130 Part# 0705-8130-M03 Part# 0705-8140

Fusion Splice Trays, Holders and Protection Sleeves

Splice Tray w/Aluminum Cover NSN: 6080-01-578-9832 Part# 0732-1106 NAVSEA Approved

KITCO's Fiber Splice trays are designed to provide complete protection for delicate stripped fibers and splices for all types of fiber cable configurations and are designed to meet MIL-I-24728/8A specifications. The aluminum trays are five inches wide to provide enhanced fiber managements and are offered with a snap–on cover. Crimp tabs and tie-down holes make it easy to secure all types of fiber and fiber sub-units. The trays also feature mounting thru-holes for installation into enclosures and higher density stacking.

Splice Sleeve Holders (1 pair) NSN: 6625-01-689-2800 Part# 0732-1113 NAVSEA Approved

KITCO's Splice Sleeve Holders are designed to accommodate our standard fusion splice protection sleeves. These flexible and high quality silicone rubber devices can accommodate up to 12 splice sleeves and come with a high-peel strength 3M[™] brand adhesive for easy application to almost any surface. Engineered to eliminate the concerns of water absorption, these holders may also be used for securing a variety of other types of fiber optic devices, such as splitters and mechanical splices.

Standard Series Fusion Splice Protection Sleeves (40mm) Part# 0703-3775 NAVSEA Approved

KITCO's "Standard Size" fusion splice protection sleeve is designed to provide a robust performance and meet all MIL-PRF-24623/6A specifications. These sleeves have an after shrink diameter of 2.9mm and will accommodate fiber diameters up to 1.4mm. The splice protection sleeves are constructed with an inner EVA (Ethylene-Vinyl Acetate) meltable adhesive tube; stainless steel strength member and a polyolefin heat shrink outer tube.

**Sleeves are sold individually

New





0703-3775





45-2160



0705-8130

Ground Tactical Military/Commercial Fusion Splice Kit



Quad Universal Splice Kit Part# 0831-1119

The 0831-1119 is a Universal, Fusion Splice Kit. The splicer is designed to splice single, dual, or even all four TFOCA II[®] fibers simultaneously. This feature demonstrates a tremendous cost savings by allowing the technician to splice any fiber configuration using "pigtails". Systems may be made functional in a matter of moments - even in battlefield environments.

This kit contains the following items:

- Quad Fusion Splicer
- Tweezers
- Wrenches
- Pliers
- Ruler
- Dual Splice Protection Sleeves
- Quad Splice Protection Sleeves
- Visual Fault Locator (VFL)
- Torx Driver
- Stripping Tools
- Kevlar Shears

TFOCA II[®] Termination/Fusion Splice Kit Part# 0831-8230 NSN# 5180-01-503-8251

The 0831-8230 is a Combination Termination/Fusion Splice Kit. This kit will terminate the following connector types:

- TFOCA II[®] Connectors: AFSI, AOS, Delphi, Glenair, QPC, STRAN Technologies
- M83522/16 ST Connectors
- SC Connectors
- LC Connectors

This kit contains the following items:

- Quad Fusion Splicer
- Termination Tools
- Fusion Splice Sleeves
- Military Oven
- Consumables
- Inspection Tools

...and many more!





Ground Tactical Military/Commercial Fiber Optic Tool Kit

TFOCA II[®] Military/Commercial Fiber Optic Termination Kit Part# 0831-8235 NSN# 5180-01-574-5828

The 0831-8235 is a Universal Connector Kit that will allow the Warfighter to replace or repair any style of ST, SC, LC or TFOCA II[®] connector they may encounter. A unique dual purpose oven, special universal crimping tool with interchangeable dies, and all other materials to maintain any connector found in theater are included.

This kit contains the following items:

- Templates
- Cure Adapters
- Polishing Tools
- Crimp Tool
- Crimp Tool Dies
- Consumables (Polishing Paper, Epoxy, Syringes w/Needle Tips, Wipes)
- Kevlar Shears
- Stripping Tools
- Primer/Adhesive
- Epoxy
- Microscope
- Hot Melt and Epoxy Curing Oven
- Safety Mat
- Safety Glasses

... and much more



<u>GROUND TACTICAL (TFOCA II®)</u>

Ground Tactical Military/Commercial Inspection, Cleaning and Test Platform Kit

Ground Tactical Military/Commercial – Inspection, Cleaning, and Test Platform Kit Part# 0831-8245 NSN# 5180-01-574-5887

The 0831-8245 Inspection, Cleaning and Test Platform Kit contains a fully functional and portable OTDR (Optical Time Domain Reflectometer) that allows the Warfighter to immediately find excessive bends or breaks in any fiber optic link. A Quad Light Source for LED and LASER wavelengths is included as well as all necessary HQJs (High Quality Jumpers). Inspection Probe tips are included to albw inspection of endfaces of multiple termini (TFOCA II[®]), first and second generation connectors without disassembling them. All cleaning supplies such as swabs, wipes and fiber optic cleaning fluid are also included in this kit.

This kit contains the following items:

- OTDR
- Light Source
- Power Meter
- Video Probe
- Probe Tips
- Cleaning Supplies
- HQRCs for Light Source/Power Meter
- HQLCs for OTDR
- Couplings





Ground Tactical Inspection Equipment

Fiber Inspection Probe System

Part# 0700-8222

Using a Fiber Inspection Probe to ensure that connectors/adapters are clean and exempt of any defect is where accurate testing starts. With the 0700-8222 Fiber Inspection Probe System, the Warfighter can check connectors and other fiber terminations for polish quality and cleanliness. Benefit from the best optical resolution in the industry and see scratches and dirt particles as small as 1µm. The probe also uses a USB converter to send image captures to a portable platform or a PC.



Ground Tactical Termination Tools

Corning Pretium[®] Cleaver w/Diamond Blade Corning Pretium[®] Installation Tool

• Handheld Display w/7" screen

- Dual 200x/400x Magnification Probe
- Rechargeable Battery and Power Supply
- Universal 1.25 and 2.5mm Patchcord Tip, LC and SC Tip
- Soft Carrying Case

Part# 0703-3740 Part# 0703-3745

The 0703-3740 Cleaver is a companion product to the Corning 0703-3745 Pretium[®] Unicam[®] Installation Tool. The Corning Pretium[®] ST, SC, and LC style connectors are usually referred to as No Epoxy, No Polish (NENP) products.

These connectors are set with epoxy and "factory polished" which results in extremely low dB loss. An index matching gel material is also injected into these connectors so when the Warfighter cleaves and inserts the 90° angled fiber into the connector (utilizing the Pretium[®] Installation Tool) the connection is automatically completed. The Pretium[®] Installation Tool has a built-in Visual Fault Locator (VFL) that instantly verifies a successful connector installation. The Warfighter no longer has to wait for an oven to heat up or bother with mixing messy epoxy. An average connector can be completed from start to finish in well under 5 minutes









The TFOCA II[™] termini are designed to meet MIL-DTL-83526/16 (DRAFT) specifications. Built around a 2.5mm zirconia ferrule, these termini are genderless and offer singlemode or multimode performance.

Ground Tactical Support Tools

TFOCA II[®] Spanner Wrench NSN# 5120-01-564-3558

Part# 0700-4620

The 0700-4620 TFOCA II[®] Spanner Wrench is used to insert and remove the insert nut from the TFOCA II[®] connector receptacle.



GROUND TACTICAL (TFOCA II®







Ground Tactical Support Tools

TFOCA II[®] Spring Compression Insertion and Removal Tool (SCIRT) Part# 0731-1132 NSN# 5120-01-564-3546

The 0731-1132 Spring Compression Install and Removal Tool (SCIRT) is used to insert and remove the termini from the retaining plate for TFOCA II[®] connectors.

TFOCA II[®] Plate Insertion and Removal Tool (PIRT) NSN# 5120-01-564-3562

The 0700-4625 Plate Insertion and Removal Tool (PIRT) is used to insert and remove the insert from the TFOCA II[®] connector receptacle.



This product should be used in conjunction with the 0831-1119 Splice Kit.



Part# 0700-4625

TFOCA II[®] Splice Enclosure Nut Wrench NSN# 1240-01-540-3763

The 0731-1210 TFOCA II[®] Splice Enclosure Nut Wrench allows the end cap to thread completely onto the connection fitting on the TFOCA II[®] Jacket Protection Sleeve (JPS-400).

TFOCA II[®] Jacket Strip Tool NSN# 5110-01-564-3559

The 0700-3055 Jacket Strip Tool was designed from input by the Warfighters to enable them to easily strip and remove the outer jacket of the M85045/8A TFOCA II[®] ruggedized cable. Two opposing razor-sharp blades sink just deep enough to split the tough jacket without damaging the buffer, tangling the Kevlar, or harming the fiber.

Dual Hot Melt Epoxy Oven w/Automatic Shutdown NSN# 7310-01-646-2784

The 0700-9151 Dual Hot Melt Epoxy Oven was specifically designed for the U.S. Marines. The oven has a shut off feature that will turn off the oven after two hours. The oven has a warning indicator light built into the cover to warn the Warfighter that the oven chassis is too hot to touch or to put the oven into the termination kit. The oven also features indicator lights to let the Warfighter know which oven section is turned on.

Ground Tactical Consumables

Fusion Splice Sleeves

These fusion splice sleeves are designed specifically to work with TFOCA[®] style cables, both two and four channel. The dual fusion splice sleeve will allow the Warfighter to protect TFOCA[®] style cables (2 channel) using just one dual splice sleeve. The quad fusion splice sleeve will allow the Warfighter to protect TFOCA TFOCA II[®] style cables (four channel) using just one quad splice sleeve.

Dual Fusion Splice Sleeves (25 per pack) Dual Fusion Splice Sleeves (48 per pack) Quad Fusion Splice Sleeve (25 per pack) NSN# 5940-01-540-3857 Part# 0731-1186 NSN# 6060-01-527-2497 Part# 0731-1187 Part# 0731-1188

Part# 0700-9151

975 Kanster

Lanyard Crimp Sleeves NSN# 4030-01-562-0478 Part# 0204-5060

The 0204-5060 Lanyard Crimp Sleeves are used to attach the wire lanyard for the TFOCA II° dust cap to the body of the TFOCA II° connector.

Threadlocker Adhesive

New Address

Use the 0700-5020 Threadlocker Adhesive to lock the threads of the backnut for TFOCA II[®] connectors.

NSN# 8030-01-055-6126 Use the 0700-5020 Threadlocker Adhesive to

Call 1.757.518.8100 or visit www.kitcofiberoptics.com 1151 Azalea Garden Road, Norfolk, VA 23502 - Fax 1.757.518.9700

Part# 0700-5020

eeve (JPS-400).

Part# 0731-1210

Part# 0700-3055





0700-9151

00000000



0204-5060











Ground Tactical Consumables

Super Lube[®] NSN# 9150-01-562-0513

Super Lube $^{\otimes}$ is a trademark of Super Lube

Use the 0700-5420 Super Lube to lubricate the O-Ring on both TFOCA $\rm II^{\otimes}$ termini and the TFOCA $\rm II^{\otimes}$ connectors.

Instant Adhesive NSN# 8040-01-216-7508

Use the 0700-5045 Instant Adhesive to secure the TFOCA II[®] Tygon tubing to the fiber optic buffer to allow the termini to stay properly seated while curing in the epoxy oven.

Card Cleaner NSN# 6070-01-564-8364

The 0700-5370 Card Cleaner is used to clean the TFOCA II^{\otimes} termini endfaces and other COTS connectors.

Needle Tip 20AWG, 1.0" NSN# 5120-01-645-7417

Used with the 0700-5121 Syringes, the 0700-5144 Needle Tip is used for all other COTS connectors and TFOCA $\rm II^{\odot}$ termini.

TFOCA II[®] Consumables Kit NSN# 6080-01-527-6994

The 0831-9010 contains replenishment supplies for the consumables items found in KITCO Fiber Optics' Military/Commercial Termination Kits.

This kit contains the following items:

- Polishing Papers
- Epoxy
- Syringes w/Needle Tips
- Cleaning Wire
- Anaerobic Adhesive and Primer
- Fiber Optic Connector Cleaner Spray
- Lint Free Wipes
- Alcohol Pads

New Address

- Wooden Cleaning Swabs
- Permanent Marker

1 757 518 8100 or visit www.kitcofiberoptics.com 1151 Azalea

Call 1.757.518.8100 or visit www.kitcofiberoptics.com 1151 Azalea Garden Road, Norfolk, VA 23502 - Fax 1.757.518.9700

0700-5420

-

0700-5045



0700-5370









Part# 0700-5420

Part# 0700-5045

Part# 0700-5370

Part# 0700-5144

l Primer Ieaner Spray 0700 5





Ground Tactical Consumables

Monster Cleaning Kit

A master cleaning consumables kit, the 0831-9050 contains plenty of materials to allow the Warfighter easy access to replace cleaning materials.

This kit contains the following items:

- **Cleaning Sticks**
- **Fiber Preparation Fluid**
- **Dry Wipes**
- IBC[™] Cleaning Tools

Ground Tactical Pigtail Assemblies

TFOCA II[®] Pigtail Cable Assembly Kit

The 0831-3PTSG, TFOCA II[®], Pigtail Cable Assembly Kit includes the JPS-400 Jacket Protection Sleeve and Dual Splice Sleeves. Using the 0831-1119 Fusion Splice Kit allows the Warfighter to quickly repair the TFOCA II[®] cable reels.

MFOCA[™] Pigtail Cable Assembly Kit

The 0831-3PTM MFOCA (Mixed Mode Fiber Optics/Expanded Beam) Pigtail Cable Assembly Kit includes the JPS-400 Jacket Protection Sleeve and Dual Splice Sleeves. Using the 0831-1119 Fusion Splice Kit allows the Warfighter to quickly repair the MFOCA (Mixed Mode Fiber Optics/Expanded Beam) cable reels.

Ground Tactical Test Equipment

TFOCA II[®] Optical Loss Test Set Kit

The #0831-8240 Optical Loss Test Set (OLTS) Kit is designed for testing the M83526/16, TFOCA II[®] cable reels for link loss. This kit comes with all the required High Quality Reference Cables (HQRCs) and an approved stabilized multimode Light Source and Power Meter for testing. The unit can be operated using battery or AC power.

Part# 0831-3PTSG

Part# 0831-3PTM

Part# 0831-8240









High Quality Jumper (HQJ) Matrix

Part Number	Description		Length (m)
	High Quality Launch Cables (HQLC)		
KFO 80050	TFOCA II [®] Termini to ST, 62.5/125µm multimode	NSN# 6020-01-602-1518	15
KFO 80055	TFOCA II $^{\scriptscriptstyle (\! R \!\!)}$ Termini to ST, 9.0/125 μ m singlemode)	18
KFO 80065 Expanded Beam Hybrid to ST, 50µm Multimode/9.0µm singlemode NSN# 6020-01-602-1514		18	
KFO 80071	ST to ST, 62.5/125µm multimode	NSN# 6020-01-602-1515	15
KFO 80072	ST to SC, 62.5/125µm multimode	NSN# 6020-01-602-1516	15
KFO 80073	ST to LC, 62.5/125µm multimode	NSN# 6020-01-602-1517	18
KFO 80075	ST to ST, 9.0/125µm singlemode	NSN# 6020-01-602-1519	18
KFO 80076	ST to SC, 9.0/125µm singlemode	NSN# 6020-01-602-1520	18
KFO 80077	ST to LC, 9.0/125µm singlemode	NSN# 6020-01-602-1521	18
KFO 80095	TFOCA II [®] Plug to ST, 62.5/125µm multimode		15
KFO 80097	TFOCA II [®] Plug to ST, 9.0/125m singlemode		18
	High Quality Reference Cables (HQRC)	
KFO 80040	TFOCA II [®] Plug to ST, 62.5/125µm multimode	NSN# 6020-01-602-1512	1
KFO 80045	TFOCA II [®] Plug to ST, 9.0/125m singlemode		1
KFO 80060 Expanded Beam Hybrid to ST, 50µm Multimode/9.0µm singlemode		1	
KFO 80070	ST to ST, 9.0/125µm singlemode	NSN# 6020-01-602-1513	1
KFO 80080	ST to SC, 62.5/125µm multimode	NSN# 6020-01-602-1523	1
KFO 80081	ST to LC, 62.5/125µm multimode	NSN# 6020-01-602-1522	1
KFO 80082	ST to ST, 50/125µm multimode	NSN# 6020-01-602-1524	1
KFO 80086	ST to SC, 9.0/125µm singlemode		1
KFO 80087	ST to LC, 9.0/125µm singlemode		1
KFO 80088	ST to ST, 62.5/125µm multimode	NSN# 6020-01-602-1525	1

HRLCLaunch Cable used with an Optical Time Domain Reflectometer (OTDR)HQRCReference Cable used with a Optical Light Source (OLS) and Optical Power Meter (OPM)





or



Pierside Connectivity Connectors

Aptiv's (formerly Delphi Connection Systems) hermaphroditic connectors provide superior, consistent optical performances when deployed in the harshest environments. The connectors allow concatenations of cable assemblies to extend equipment separation without concern for connector male/female interface compatibility. Additionally, these connectors have "blind mating" and "scoop proofing" features to provide easy-to-mate interconnects.

Hermaphroditic connectors are "genderless" and designed to allow intermating of "like connectors" used on cable assemblies. This is achieved by converting one of the cable plug connectors to a male connector configuration by backing off the coupling nut to expose its male threaded end and bringing the other connector's (female configuration) coupling nut forward to thread onto the exposed receptacle threads. This allows the cable assemblies to be deployed without concern for having a male or female connector at the end of the cable.

Another benefit of the hermaphroditic connector design is that it allows identical cable assemblies to be concatenated as many times as needed (to be limited only by the system's optical loss budget). This provides flexibility in the placement of the end terminals. A simple but unique wiring arrangement must be observed when cable concatenation is used.



Pierside Connectivity Umbilical Reel Assembly

Umbilical Assembly Wooden Spool

Built IAW NAVSEA Drawing 7325759, Rev D spec, this assembly is used to provide a fiber optic connection between the pier and the ship. This umbilical assembly consists of a 12-fiber, 500 foot cable with a hermaphroditic plug on each end. Because this assembly is not made with low smoke/zero halogen fiber, it must be stored on the exterior of the ship or external to the ship. It is not suited for shipboard interior storage/use.

Alternative Umbilical Assembly Wooden Spool

Part# KFO 35847

Part# KFO 11565

Built as a substitute to NAVSEA same Drawing 7325759, Rev D spec, this assembly is made with flexible flame-retardant polyurethane outer jacket and low-smoke/zero halogen strands that are suitable for shipboard interior storage/use.

Metal Umbilical Reel (empty)

NER BEIT

Using the same flame-retardant polyurethane material as in KFO 35847, we now offer 2 options for the Pierside Umbilical Reels. They can be ordered on a composite reel with or without a stand.

Umbilical Assembly w/Composite Reel and Metal Stand Umbilical Assembly w/Composite w/Reel, without Stand

Part# KFO 15847 Part# KFO 25847

Part# 0900-3010

Part# 0900-3025 Part# 0900-3028

Call **1.757.518.8100** or visit www.kitcofiberoptics.com 1151 Azalea Garden Road, Norfolk, VA 23502 - Fax 1.757.518.9700







Composite Umbilical Reel (empty)



Pierside Connectivity Kits

Pierside Connectivity Termination Kit (Light Duty Connector ST, COTS SC and M29504 Termini) NAVSEA Drawing# 7325763 NSN# 5180-01-523-6083 Part# 4000-1010

The 4000-1010 Pierside Connectivity Termination Kit contains all the proper tools and consumables needed to connectorize the (M29504/14 and M29504/15) installed in the 12-channel Hermaphroditic connector, Single Terminus, (ST) M83522/16 Light Duty, and (SC) TIA 604-3 connectors onto the end of fiber optic, single fiber cable strands. A 70 durometer resilient pad, and polishing papers (5µm AO, 1µm AO, 0.1µm diamond) are included to allow the installer to accomplish a multimode or "enhanced" singlemode polish.

This kit contains the following items:

- Kevlar Shears
- Cleaning Wire
- Insertion Tools
- Removal Tool
- Alignment Sleeve Insertion and Removal Tool (ASIRT)
- Flashlight
- Curing Oven
- Microscope
- Polishing Tools
- Ruler
- Scribe
- Allen Wrench
- Boot Ring Tool
- Templates
- Marking Pen
- Tweezers
 - ... and much more

This kit does not include the additional tools needed to affix the strain relief onto the 12-Channel Hermaphroditic plug. For tools that are needed to assemble the strain relief, please see our 4000-1015 Upgrade Kit listed below.

Pierside Connectivity Upgrade Kit Part# 4000-1015

The 4000-1015 Upgrade Kit, when used with the 0400-1010 kit, contains the additional tools needed to install a 12-channel backshell onto a hermaphroditic connector plug.

This kit contains the following items:

- Torque Wrench
- Allen Wrenches
- Socket Adapter
- O-Ring Installation Tool
- Crow's Foot Attachments
- Template





PIERSIDE CONNECTIVITY



Pierside Connectivity Kits

Pierside Connectivity Light Source/Power Meter Kit Part# 4000-1020 NAVSEA Drawing# 7325763

This kit is to be used in conjunction with the MQJs (listed in MQJ Sets **KFO 10022**, **4000-1060**, and **4000-1065** below), to test cable links for loss. All appropriate adapter caps are included on each unit.

This kit contains the following items:

- Multimode LED Source
- Singlemode Laser Source
- Quad Power Meter

ST to ST MQJ Set Containing SC to ST Adapters Part# KFO 10022 NAVSEA Drawing# 7325763

MQJs (Measurement Quality Jumpers) must be used to test optical link loss. By interfacing the correct jumpers with a Light Source and Power Meter accurate loss measurements can be obtained.

This kit contains the following items:

- MQJ, ST-to-ST, multimode
- MQJ, ST-to-ST, singlemode enhanced
- ST-to-ST Adapter, singlemode
- SC-to-ST singlemode/multimode adapter

Hermaphroditic Connector MQJ Set Part# 4000-1060 NAVSEA Drawing# 7325763

MQJs (Measurement Quality Jumpers) must be used to test optical link loss. By interfacing the correct jumpers with a Light Source and Power Meter accurate loss measurements can be obtained.

This kit contains the following items:

• MQJ, 12-Channel Hermaphroditic Connector Cable Plug to ST , 1 Meter (Qty 2)

*4000-1060 is sold in a set of 2 however the single MQJ, KFO 11347-M01, is sold individually.

Hermaphroditic Connector Pigtail Assemblies NAVSEA Drawing# 7325760

Part# KFO 11347 This assembly is a 1.5 meter, 12-channel Hermaphroditic Receptacle to ST and is used inside the box on the pier to which the umbilical assembly hooks up.

Part# KFO 15368 This assembly is a 1 meter, 12-channel Hermaphroditic Receptacle to ST and is used inside the box on the pier to which the umbilical assembly hooks up.

ST to Termini MQJ Set Singlemode Enhanced and Multimode Part# 4000-1065 NAVSEA Drawing# 7325763

This kit contains the following items:

- Singlemode Enhanced and Multimode Single Strand MQJs
- Snap Lock Plugs
- Snap Lock Receptacles
- Insertion/Extraction/ASIRT Tools
- Termini Alignment Sleeves













Cleaning Kit Part# 4000-1030 NAVSEA Drawing# 7325763

This Cleaning Kit consists of the tools necessary to clean the 12-Channel Hermaphroditic connector.

This kit contains the following items:

- Solvent
- Canned Air
- Lint Free Wipes
- Eye Loupe
- Allen Wrench
- Alcohol Pads
- Swabs
- Custom Case



Consumables Kit Part# 4000-1050 NAVSEA Drawing# 7325763

This Consumables Kit has enough polishing paper, epoxy, syringes, tips, and wipes to terminate 100 ST Connectors or Termini.

This kit contains the following items:

- Epoxy
- Polishing Papers
- Syringes
- Needle Tips

PIERSIDE CONNECTIVITY

• Lint Free Wipes

OLTS/MQJ Test Cable Kit Part# 4000-1025 NAVSEA Drawing# 7325763

The OLTS/MQJ Test Cable Kit contains all the necessary reference and cables tools needed to test single and multi-channel, multimode or singlemode cables.

This kit contains the following items:

- Hard Carrying Case (not pictured)
- ST-ST MQJ Set
- Hermaphroditic MQJ Set
- ST-Termini MQJ Set
- Termini Insertion/Removal Tools
- Coupling Adapters
- Snap Lock Plugs and Receptacles
- Replacement Alignment Sleeves





Shipboard Termination Kits



Combination Fiber Optic Kit (Light Duty Connector, Heavy Duty Multiple Termini) Part# 0801-8030 NAVSEA Drawing# 7085185 NSN#: 5180-01-494-7433

The 0801-8030 Combination Fiber Optic Kit contains all the proper tools and consumables that are needed to connectorize the M83522/16 (ST), Light Duty, Single Terminus Connector, and M28876 (MT), Heavy Duty, M29504, Multiple Termini Connectors. This tool kit also supports the 31 channel M28876 connector (singlemode and multimode), as well as the TIA 604-3 (SC) Connector. A 70 durometer resilient pad, 0.1µm diamond paper, and ultrafine final polishing papers are included to allow the installer to accomplish a multimode or singlemode "enhanced" polish.

This kit contains the following items:

- Torque Wrench
- Torque Wrench Adapters
- Insertion Tools
- Extraction Tool
- ASIRT (Alignment Sleeve Insertion/Removal Tool)
- Microscope
- Curing Oven
- Cure Adapters
- O-Ring Adapters
- Polishing Papers
- Epoxy
- Needle Tips/Syringes
- Crimp Tool
- Crimp Tool Dies
- Polishing Tools
- Microclips
- Safety Glasses
- Jacket/Buffer Strippers
- Tweezers

... and many more





This kit now contains tools to terminate the LC connector!!

SHIPBOARD

Shipboard Termination Kits



Combination Kit Navy Shipboard Fiber Optic Kit, Deluxe Contractor's Version (Light Duty Connector, Heavy Duty Multiple Termini) Part# 0701-7030

The 0701-7030 Combination Connector Kit contains all the proper tools and consumables that are needed to connectorize the M28876 (MT), Heavy Duty, Multiple Termini Connectors and the M83522/16 (ST), Light Duty, Single Terminus. This tool kit also supports the TIA 604-3 (SC) Connector. A 70 durometer resilient pad, 0.1µm diamond paper, and ultrafine final polishing papers are included to allow the installer to accomplish a multimode or singlemode "enhanced" polish.

Please verify NAVSEA Drawing requirements before ordering this kit

This kit contains the following items:

- Torque Wrench
- Torque Wrench Adapters
- Insertion Tools
- Extraction Tool
- ASIRT (Alignment Sleeve Insertion/Removal Tool)
- Microscope
- Curing Oven
- Cure Adapters
- O-Ring Adapters
- Polishing Papers
- Epoxy
- Needle Tips/Syringes
- Crimp Tool
- Crimp Tool Dies
- Polishing Tools
- Microclips
- Safety GlassesJacket/Buffer Strippers
- Tweezers



This kit now contains tools to terminate the LC connector!!



SHIPBOARD

... and many more

Shipboard Termination Kits





MIL-PRF-28876 Multi Terminus Kit Part # 0801-8000 NAVSEA Drawing# 6872813 NSN: 5180-01-416-0567

The 0801-8000 MIL-C-28876 Multiple Termini Kit contains all the proper tools and consumables that are needed to connectorize the M28876 Heavy Duty Multiple Terminus connector. Tools and consumables are included to support connectorization of the M29504/14 and M29504/15 termini. A 70 durometer resilient pad and 0.1µm diamond paper are included to allow the installer to accomplish a multimode or "enhanced" singlemode polish. This deluxe contractor's version meets NAVSEA Drawing# 6872813 requirements, and also includes many other tools and components.

This kit contains the following items:

- Torque Wrench
- Torque Wrench Adapters
- Insertion Tool
- Extraction Tool
- ASIRT (Alignment Sleeve Insertion/Removal Tool)
- Microscope
- Curing Oven
- Cure Adapters
- O-Ring Adapters
- Polishing Papers
- Epoxy
- Needle Tips/Syringes
- Crimp Tool
- Crimp Tool Dies
- Polishing Tool
- Microclips
- Safety Glasses
- Jacket/Buffer Stripper
- Tweezers

... and many more



Shipboard Termination Kits







MIL-C-83522 Single Terminus Termination Kit Part# 0801-8010 NAVSEA Drawing# 6872811 Rev. D NSN: 5180-01-416-0565

The 0801-8010 ST Termination Kit contains all the proper tools and consumables that are needed to connectorize the M83522/16 (ST), Light Duty Single Terminus. This tool kit also supports the TIA 604-3 (SC) Connector A 70 durometer resilient pad and 0.10µm diamond paper are included to allow the installer to accomplish a multimode or "enhanced" singlemode polish.

This kit contains the following items:

- Microscope
- Curing Oven
- Cure Adapters
- Boot Ring Tool
- Ruler
- Kevlar Shears
- Polishing Papers
- Epoxy
- Dry Wipes
- Needle Tips/Syringes
- Crimp Tool
- Crimp Tool Dies
- Microclips
- Safety Glasses
- Jacket/Buffer Strippers
- Tweezers

... and many more



This kit now contains tools to terminate the LC connector!!

Full details of NAVSEA kits 6872811, 6872813 and 7085185 can be found at the following: <u>https://www.navsea.navy.mil/Home/Warfare-Centers/NSWC-Dahlgren/What-We-Do/Navy-Shipboard-Fiberoptics/Drawings/</u>



SHIPBOARD

Shipboard Add-on Modules

Upgrade a NAVSEA Drawing# 6872811 Kit to a Combo Kit Part# 0801-8060

This Module allows the installer to upgrade an existing NAVSEA Drawing# 6872811 Kit to a combination kit that will support the light duty, ST (Single Termini) and MT (Multi Terminus) connectorization process. The tools are contained in a handy roll-up tool pouch.

This kit contains the following items:

- Torque Wrench
- Insertion Tools
- Alignment Sleeve Insertion and Removal Tool
- Removal Tool
- Tweezers
- Crimp Tool
- Polishing Tool
- Socket Wrench Adapter
- Backshell Wrench
- Torque Wrench Adapters
- O-Ring Installation Tools
- Cure Adapters
- Strap Wrench

Upgrade a NAVSEA Drawing #6872813 Kit to a NAVSEA Drawing #6872813/#6872811 Kit Part# 0801-8065

The 0801-8065 Add-On Module contains all of the tools proprietary to ST connectorization, SC connectorization and singlemode polishing.

This kit contains the following items:

- Crimp Tool w/ Die Set
- SC-ST Coupler
- Strip Templates
- Cure Adapters
- Polishing Tool
- Boot Installation Tool
- ST/SC Templates

TIA 604-3 (SC) Upgrade Kit Part# 0801-8080

The TIA (Telecommunications Industry Association) has accepted the SC (Subscriber Connector) as the standard for the telecommunications industry. Consequently, electronics with the SC interface often appear aboard naval vessels. The 0801-8080 SC Upgrade Kit allows the installer to upgrade the existing #6872811 or #6872813 Termination Kits to support the SC procedure as well as the ST (Single Terminus) or MT (Multiple Termini) connectors.

This kit contains the following items:

- Crimp Tool w/Die
- Cure Adapters
- ST-SC Adapter
- Strip Template
- Polishing Tool







SHIPBOARD

Shipboard Fusion Splice BackPack

Part# 0731-8010

KITCO proudly introduces a shipboard fusion BackPack Kit that is specifically designed to protect and transport all the tools and equipment necessary to splice Blown Optical Fiber (BOF), as well as standard shipboard fiber within the Fiber Optic Interconnection Box. An easy to attach Clutch Tray provides the technician a sturdy and convenient area to place the Fujikura (AFL) FSM-90S, Core Alignment Fusion Splicer, Cleaver, and other tools so hands-on operation of the entire process can take place. This splicer is one of the only fusion splicer to be approved by NAVSEA Systems Command (CID A-A-59799). The BackPack allows for easy set up and break down as the technician moves from job to job.


This kit contains the following items:

- Fusion Splicer w/Accessories
- Precision Cleaver
- WidgCo Clutch Tray
- Utility Belt
- Kevlar Shears
- Fusion Splice Sleeves
- FiberSure[™] Strippers
- Cloth Measuring Tape
- 5mm and 8mm Tube Cutter
- VFL (Visual Fault Locator)
- Spadelock Tool
- Cable Ties
- Splice Trays
- 5mm-8mm Transition Kit
- 4-fiber and 8-fiber Furcation Units
- 5mm and 8mm Brass Eyelets

...and many more













Shipboard Fusion Splicer and Accessories

Core Alignment Fusion Splicer

Featured in our new Shipboard Fusion BackPack Kit, 0731-8010, the AFL FSM-90S is the world's fastest and most robust core alignment fusion splicer and meets all the requirements in accordance to CID A-A-59799.

The FSM-90S is the latest core alignment splicer. It's designed to give you high quality splices and to stay in the field. The 90S kit solves common problems seen in the field today, from splicing poor quality legacy fiber to automated equipment maintenance and upkeep. The speed and accuracy of the 90S even make it suitable for certain production and specialty environments, where high output, tight packaging, and low loss requirements are needed. The 90S is designed to keep you going with an extended battery life of 300 splice and heat cycles, and by alleviating the need for traditional operation tasks such as; frequent arc calibrations, cleaver blade rotations, cleaver usage tracking, and manual splicing operations with its multiple automated and ease-of-use features. If you are splicing loose buffer fiber, there is no longer a need to purchase and swap out with an additional sheath clamp. Now, a universal sheath clamp that handles both loose and tight buffer fiber is standard.

** Please note that this configuration



The FSM-90S comes standard with the following:

- Precision Cleaver
- Battery w/Charger
- AC Adapter w/Power Cord
 - Spare Electrodes
- Sheath Clamp(s)
- Alcohol Dispenser
- Screwdriver
- Transit case
- Quick Reference Guide

WidgCo Clutch Tray

Th Universal Clutch Tray is designed to safely and securely attach to any fiber optic interconnection box that houses the M24728 splice trays and holders. This tray affords the technician a convenient area to place the 90S fusion splicer, precision cleaver and other tools to simplify the fusion splice process.

WidgCo Shipboard Fusion Splice BackPack

Part# 0745-2230

Part# 0745-7010

The Shipboard Fusion Splice Backpack is a well-padded, sturdy, yet lightweight backpack designed to easily maneuver around the ship or submarine to complete fusion splicing with the fiber optic interconnection boxes and M24728 splice trays and holders. Every tool has a place, and every place has a tool for easy retrieval and transport.

8mm-5mm Transition Kit

Part# 0732-1120

Transitioning from an 8-millimeter to 5-millimeter tube is necessary to improve routing inside the fiber optic interconnection box. KITCO has designed a transition that contains all the materials need to perform this transition in accordance with MIL-STD-2042C, method 2L1.







Call 1.757.518.8100 or visit www.kitcofiberoptics.com 1151 Azalea Garden Road, Norfolk, VA 23502 - Fax 1.757.518.9700

Part# 0703-4030

Inspection and Cleaning Kit

Fiber Optic Handheld Inspection and Cleaning Kit Part# 0700-8634

The 0700-8634 Fiber Optic Handheld Cleaning and Inspection Kit features the EXFO MAX Tester with ConnectorMax2 Software and the FIP-430B probe needed to inspect the fiber end-face for contamination. The fiber optic kit includes, lint free wipes, alcohol pads, STICK-LERS™ cleaning sticks and an ASIRT (Alignment Sleeve Insertion and Removal Tool) which allows the technician to remove the alignment sleeves from the termini before cleaning/inspecting.

The 0700-8634 comes in a water-resistant hard case.

This kit will allow the technician to inspect and clean the following connectors/termini:

- M28876 Connectors
- M29504/14 and M29504/15 Termini
- ST Connectors
- SC Connectors
- LC Connectors



The FIP-430B is an intelligent and automated test tool that transforms fiber inspection into a faster and simplified one-step process providing accurate and consistent test results, and preventing the reporting of false-positive results.

The key features are:

- Fully automated, one-step process: Automatic fiber-connection detection, Automatic image centering, Automatic focus
- On-board connector endface analysis (IEC, IPC or custom standards) via ConnectorMax2 Software
- Pass/fail LED indicator

Cost a

Always INSPECT (and clean) before you CONNECT!!



Curing Products

Curing Oven Assembly

Curing Oven

Heater Block

0700-1456

NSN: 5340-01-534-2682

Use the 0300-4500 Micro Clip to hold connector pieces in place during the curing process.

Micro Clip

New Address

KITCO Fiber Optics was tasked by NAVSEA Combat Systems in 1992 to produce an oven that would allow the shipboard installer to accomplish a vertical cure for the MIL-C-83522/16 Light Duty ST Connector, the M29504/14 and M29504/15 Heavy Duty Termini and the COTS FDDI Connector. A higher curing temperature of 248° Fahrenheit assures a higher glass transition temperature needed for high vibration and harsh shipboard environments. A special heater block accepts termini when in one position and when flipped over the same heater block accepts ST, SC, and/or FDDI Connectors. A solid post, a ring and cable clips allow the installer to precisely position the fiber into the block for a straight, vertical cure. Special side panels are affixed to the oven housing to hold the 16 termini cure adapters, 0701-4050, that come with this assembly. See below for replacement parts.

NSN# 4430-01-419-6384

NSN# 6070-01-420-7682

Cable Stand Post Part# 0701-4030 NSN# 6070-01-430-4607 Cable Stand Ring Part# 0701-4040 NSN# 5365-01-420-3692 Cable Stand Clip Part# 0701-4060 NSN# 5430-01-422-2168 0701-4040 0701-4060 0701-4020 0701-4030 **Cure Adapters** Cure adapters protect the connector and fiber during the epoxy cure process. The ST and SC adapters are NAVSEA listed and approved for MIL-STD-2042C applications and will work only with KITCO's approved shipboard oven. 0700-1430 LC Cure Adapter Part# 0700-1430 ST Cure Adapter NSN: 6070-01-420-0551 Part# 0700-1450 SC Cure Adapter NSN: 6060-01-478-9450 Part# 0700-1455 0700-1450 Universal 2.50mm Cure Adapter Part# 0700-1470 NSN: 5935-01-646-6514 Universal 1.25mm Cure Adapter Part# 0700-1456 NSN: 5935-01-646-6508 0700-1455 M29504/14 and /15 Termini Cure Adapter Part# 0701-4050 NSN: 6070-01-420-0522

SHIPBOARD

0701-4050

-

Part# 0300-4500

0700-1470

Part# 0701-4000

Part# 0701-4010

Part# 0701-4020



0701-4010

Inspection Tools

Backplane Video Fiber Inspection Probe Kit Part# 0700-8640

KITCO's Backplane Video Fiber Inspection Probe Kit contains a portable, handheld microscope and the appropriate probe tips to inspect installed connectors located within patch panels, eliminating the need to access the backside of the patch panel. This kit will also allow an installer to inspect MQJs (Measurement Quality Jumpers) or any M28876 cable assemblies without disassembling them; the alignment sleeve in the socket (receptacle side) does not need to be removed to view the endface. All products are packaged in a customized hard shelled case for protection, convenience and portability.

This display and probe can be sold separately as part number FBP-SD4i. See page 13 for details.

This kit contains the following:

- Video Probe (200x/400x)
- Handheld LCD Video Display w/Power Supply
- LC Probe Tip
- ST Probe Tip
- SC Probe Tip
- Universal 2.5mm Probe Tip
- Universal 1.25mm Probe Tip
- M28876 Pin Tip (for viewing pin endface)
- M28876 Socket Tip (for viewing socket endface)





0700-8626

Benchtop 200X/400X Microscope

Part# 0700-8626

Simply plug the connector into the universal "slip-grip" adapter and the monitor will display the ferrule endface at a crystal clear 200Xor 400X (about the size of a tennis ball)! This microscope allows the installer to quickly examine ferrule endfaces to detect epoxy residue, cracks, scratches and other irregularities in either the core or cladding glass.

The 0700-8626 comes standard with an 2.5mm universal adapter.

See page 53 for a list of additional adapters.



FiberChek2[™] Probe w/Software

Part# 0700-8625

The 0700-8625 is a digital handheld microscope that automatically inspects and certifies the end faces of fiber connectors according to industry standards and specifications. This digital microscope provides instant pass/fail results at the push of a button, eliminating subjective and time-consuming guesswork.

Compatible with multiple platforms, including T-BERD 2000/4000/6000A, laptops, PCs and Android mobile devises, the 0700-8625 provides fast, repeatable analysis that easily integrates into existing test procedures.

The 0700-8625 comes standard with 2.5mm, 1.25mm, LC, and SC/FC tips.

See page 13 for a list of additional tips.





Call 1.757.518.8100 or visit www.kitcofiberoptics.com 1151 Azalea Garden Road, Norfolk, VA 23502 - Fax 1.757.518.9700

Inspection Tools

Videoscope 200X/400X

Part# TK-FIP-430B-6M1

Enabled by its unique automatic focus-adjustment system, the TK-FIP-430B-6M1 automates each operation in the tests sequence, transforming the critical inspection step into a quick and simple on-step accessible process, providing accurate and consistent results, and preventing the reporting of false-positive results for technicians of any skill level.

The key features are:

- Fully automated, one-step process: Automatic fiber-connection detection, Automatic image centering, Automatic focus
- Prevents image capture in the even of improper focus alignment, This ensures that no
 performance-affecting defects or residues are ignored in the analysis.
- On-board connector endface analysis (IEC, IPC or custom standards) via Connector / Max2 Software
- Pass/fail LED indicator

The TK-FIP-430B-6M1 comes standard with 2.5mm, 1.25mm, LC, FC/SC, ST Bulkhead, M29504/14 and M29504/15 tip.



Interchangeable precision inspection tips enable inspection of every connector type located in bulkheads, patch cords, and multi-terminus connectors.

The following tips are to be used with our 0700-8634 Cleaning and Inspection Kit and TK-FIP-430B-6M1 Fiber Inspection Probe Kit:

0700-8223 EXFO Barrel Adapter to Allow the use of JDSU Video Tips Part# 0700-8223 EXFO 1.25mm Universal Video Probe Tip Part# 0700-8226 EXFO 2.50mm Universal Video Probe Tip Part# 0700-8227 0700-8226 EXFO ST Bulkhead Video Probe Tip Part# 0700-8228 Part# 0700-8229 EXFO FC/SC Bulkhead Video Probe Tip EXFO LC Bulkhead Video Probe Tip Part# 0700-8230 00-8227 EXFO 2.00mm Pin Video Probe Tip Part# 0700-8231 EXFO 2.00mm Socket Video Probe Tip Part# 0700-8232 EXFO 1.60mm Pin Video Probe Tip Part# 0700-8233 0700-8229 0700-8230 0700-8231 0700-8232 0700-8233 0700-8601 400X Microscope NSN: 6080-01-536-7147 Part# 0700-8601 KITCØ This 400X scope is ruggedized and made of tempered steel. The 0700-8601 has a built-in infrared filter, is NAVSEA listed and approved for MIL-STD-2042C applications and come with a universal 2.5mm adapter (0700-8720) which is perect for viewing the ST, SC, or FC connector. See page 53 for a list of additional adapters. 0700-7950 **Dual 200X Microscope** NSN: 6035-01-542-1931 Part# 0700-7950 LAXCO

This microscope provides dual-illumination, both coaxial and oblique, views. The coaxial illumination provides the most critical view of the fiber endface while the oblique illumination causes the light to hit the fiber endface at an angle, making the core clearly visible for an easy and ready view of surface debris and contamination. Universal 1.25mm, SC, and FC connector adapters and LC, ST bulkhead adapters are available. This microscope come with a universal 2.5mm adapter.





Telecom Test and Service Assurance



Call 1.757.518.8100 or visit www.kitcofiberoptics.com 1151 Azalea Garden Road, Norfolk, VA 23502 - Fax 1.757.518.9700

Inspection Tools

100X Microscopo Adaptors

dirty connectors!

New ess Add

400X Microscope Adapters	
Coupling Adapter - Allows you to use 400X adaptersPart# 0700-79w/200X microscopeNSN: 6650-01-586-5006	80
Universal 1.25mm Adapter Part# 0700-87	' 22
NSN: 6060-01-643-9065	
ST Adapter NSN: 6060-01-643-9080 Part# 0700-87	
SC Adapter NSN: 6060-01-643-9072 Part# 0700-87	
FC Adapter NSN: 6060-01-643-9072 Part# 0700-87 LC Adapter NSN: 6060-01-643-9207 Part# 0700-87	-
LC Adapter NSN: 6060-01-643-9207 Part# 0700-87 M29504/4 and M2904/5 Adapter Part# 0700-87	
NSN: 6650-01-865-5010	55
M29504/14 and M2904/15 Adapter Part# 0700-87	'36
0700-7980 0700-8722 0700-8723 0700-8724 0700-8725 0700-8731 0700-8735 0700-8736	5
Fibersure™ Light Source (FOLS) Part# 0700-8500 NSN: 6035-01-509-2511 0700-8500	
This universal light source is a sturdy Mini Maglite [®] with a universal interface. It is perfect for providing a steady, strong light source at one end of a fiber optic cable for visual inspections of continuity. Two AA alkaline batteries are included. The light source comes standard with a universal 2.50mm adapter. Universal 1.25mm and 1.60mm adapters are also available.	
Universal 2.50mm adapter Part# 0799-2090 0799-	2091
Universal 1.25mm adapter Part# 0799-2091 0799-2092	
Universal 1.60mm adapter Part# 0799-2092	
0700-8710	
Eye Loupe NSN: 6650-01-586-6297 Part# 0700-8710 This 10X eye loupe allows the installer to inspect connector and termini endfaces to determine proper bead Image: Connector and termini endfaces to determine proper bead	
size and to examine cleaves. This loupe will fit most eye sockets allowing the installer a "hands-free" view. NAVSEA listed and approved for MIL-STD-2042C applications.	
Dirty Fiber Optic	
Connectors?	
If you think you have problems	

Call 1.757.518.8100 or visit www.kitcofiberoptics.com 1151 Azalea Garden Road, Norfolk, VA 23502 - Fax 1.757.518.9700 **46**

NAVSEA states in MIL-STD-2042-C, Method 6M1 that all fiber optic endfaces are to be cleaned and inspected before you connect them to their respective mated pair. Our cleaning and inspection products are the solution to fix the problem of what to do with

Termination Tools

Crimp Tool w/Dies

*Crimp Tool for Tight Structured LC (NAVSEA approved) NSN: 5120-01-645-8087 Crimp Tool for Mil-Spec and Commercial ST Crimp Tool for TIA 604-3 (SC) NSN: 5120-01-563-6447 Crimp Tool for OFS Fitel LC (NAVSEA approved) Crimp Tool for MIL-PRF-29504/14 and M29504/15 NSN: 5120-01-419-3730 Part# 0700-1825

Part# 0700-1855 Part# 0700-1875 Part# 0700-1885 Part# 0700-1895



Crimp Frame and Dies

Universal Frame (fits all crimp dies) NSN: 5120-01-563-6451 Part# 0700-1830 Mil-Spec and Commercial ST NSN: 5120-01-563-6450 Part# 0700-1850 *LC Tight Structured Connectors NAVSEA approved) Part# 0700-1861 COTS/SC - TIA 604-3 (SC) NSN: 5120-01-563-6449 Part# 0700-1870 OFS Fitel LC (NAVSEA approved) NSN: 5120-01-645-7414 Part# 0700-1880 MIL-PRF-29504/14 and M29504/15 NSN: 5120-01-563-6448 Part# 0700-1890



Die part#	Description	<u>TL#</u>	<u>Tool part#</u>	<u>TL#</u>	**Cavity sizes	<u>Connector</u> <u>Compatibility/</u> <u>RPL Part #</u>	<u>**Connector</u> Compatibility/ KITCO Part #	In which kits?	2042 Method
0700-1861	1st or 2nd Generation COTS LC	0118	0700-1825	N/A	2mm modified 2.5mm 2/2.5/3mm 3mm	A-A-59940/1-111SN A-A-59940/1-121SN A-A-59940/1-121DN A-A-59940/1-111DN	0200-2481 0204-6341 0204-6343 0204-6348	0700-9465 0701-1010 0801-8010 0701-7030 0801-8030	5B2
0700-1850	COTS/Mil-Spec ST	N/A	0700-1855	0018	.090" .105" .190"	M83522/16-DNX M83522/16-DNY M83522/16-ANX M83522/16-ANY A-A-59940/3-121SN A-A-59940/3-111SN	0204-4210 0204-4220 0204-4190 M83522/16-ANY 0204-4110 0204-4120	0701-7010 0701-7030 0801-8010 0801-8030	5B1
0700-1870	COTS SC	0119/0120	0700-1875	0019	2mm 2.5mm 2/2.5/3mm 3mm	A-A-59940/2-111SN A-A-59940/2-121SN	0204-6350 0204-6355	0701-7010 0701-7030 0801-8010 0801-8030 0801-8050 0801-8065 0801-8080	5B3
0700-1880	COTS LC	N/A	0700-1885	0116	0.151" 0.178" LC 0.190"	A-A-59940/1-111SP A-A-59940/1-121SP	0204-6330 0204-6335	0700-9465 0701-1010 0801-8010 0701-7030 0801-8030	5B2
0700-1890	Mil-Spec termini	N/A	0700-1895	0017	0.945"	M29504/14-4131C M29504/14-4141C M29504/15-4171C M29504/15-4181C	M29504/14-4131C M29504/14-4141C M29504/15-4171C M29504/15-4181C	0701-7000 0701-7030 0801-8000 0801-8030 0801-8050 0801-8060	5A1

Crimp Die to Tool Cross Reference Sheet

**The cavity sizes in this column do not reflect or line up with the part numbers listed in the connector compatibility/KITCO part # column. The information given reflects the dimensions of each cavity within that particular crimp die.

TL#s can be found on the recommended tools tab here: <u>https://www.navsea.navy.mil/Home/Warfare-Centers/NSWC-Dahlgren/What-We-Do/Navy-Shipboard-Fiberoptics/Recommended-Parts-List/</u>

RPL can be found on the recommended components parts list tab here: <u>https://www.navsea.navy.mil/Home/Warfare-Centers/NSWC-Dahlgren/What-We-Do/Navy-Shipboard-Fiberoptics/Recommended-Parts-List/</u>

2042 Method can be found here: https://www.navsea.navy.mil/Home/Warfare-Centers/NSWC-Dahlgren/What-We-Do/Navy-Shipboard-Fiberoptics/
Design-Standards/Installation-Standards/

Torque Wrench

The 0701-3050 torque wrench is used in conjunction with the C-type backshell spanner wrench and backshell grips to torque the M28876 strain relief and backshell backnut to the appropriate torque as outlined in MIL-STD-2042C. NAVSEA listed and approved for MIL-STD-2042C applications. Three sizes of adapters are available.

NSN: 5120-01-420-2445

NSN: 5120-01-420-2444

NSN: 5120-01-420-2446

Size 11 Adapter Size 13 Adapter Size 15 Adapter

Part# 0701-3050

Part# 0701-3540

Part# 0701-3550



 Part# 0701-3530
 0701-3530

SHIPBOARD

M28876 Termination Tools

0701-3060

Strap Wrench

NSN: 5120-01-037-1395

The 0701-3060 strap wrench is used to torque the M28876 backshell to the proper level as outlined in the MIL-STD-2042C. Used in conjunction with the 0701-3050 torque wrench and/or the 0701-3520 spanner wrench.

Note: Two 0701-3060 strap wrenches are required for backshell size 23 applications. NAVSEA listed and approved for MIL-STD-2042C applications.

Backshell Spanner Wrench

Use this C-type backshell spanner wrench to torque the backshell and secure the 4, 8, and 31-channel connectors. A properly torqued backshell will ensure lower dB loss in multichannel connectors. NAVSEA listed and approved for MIL-STD-2042C applications.

4-Channel/8-Channel (1239109H) NSN: 5120-01-419-3283 31-Channel

Micro Torque Tool

Use the 0701-3055 tool for the installation of the Aptiv split backshell onto an M28876 connector. This tool is set to 4 inch pounds to ensure proper torque.

90° Insertion Tool NSN: 5120-01-649-4855

Use the 0701-3810 for installation of M29504/14 and M29504/15 termini into straight, 45°, and 90° backshell connectors. NAVSEA listed and approved for MIL-STD-2042C applications.

Straight Insertion Tool NSN: 5120-01-144-5338

Use the 0701-3820 for installation of M29504/14 and M29504/15 termini into straight, 45°, and 90° backshell connectors. NAVSEA listed and approved for MIL-STD-2042C applications.

Terminus Removal Tool NSN: 5120-01-631-4246

Use the 0701-3850 for extraction of M29504/14 and M29504/15 termini from the nest without damaging the termini and endface. This tool is also used to remove the ceramic termini from the 0701-4100 polishing fixture. NAVSEA listed and approved for MIL-STD-2042C applications.

ASIRT (Alignment Sleeve Insertion and Removal Tool) NSN: 5120-01-649-4850

Part# 0701-3901

Part# 0701-3910

This precision tool will allow the careful removal or installation of M29504/15 alignment sleeves from M28876 multichannel connector nests. The extraction mechanism will remove the alignment sleeve, yet leaves the termini and fiber undamaged. NAVSEA listed and approved for MIL-STD-2042C applications.

Trinity Insertion/Extraction/ASIRT Kit

By bundling these 3 tools, the 0701-3820 Straight Insertion Tool, 0701-3850 Extraction Tool and 0701-3901 ASIRT (Alignment Sleeve Insertion/Extraction Tool), a cost savings can be realized.



283 Part# 0701-3520 Part# 0701-3525

Part# 0701-3060

Part# 0701-3055

Part# 0701-3810

Part# 0701-3820

Part# 0701-3850



0701·	-3810
-------	-------



0701-3820





Call 1.757.518.8100 or visit www.kitcofiberoptics.com 1151 Azalea Garden Road, Norfolk, VA 23502 - Fax 1.757.518.9700

0701-3520

M28876 Termination Tools

O-Rings

Use these O-Rings to hold Kevlar™ (aramid yarn) in place during straight backshell installations.

O-Ring, 2 and 4-channel O-Ring, 8-channel O-Ring, 31-channel

O-Ring Installation Tools

Install O-Rings without breaking by using the O-Ring installation tools. Select the appropriate tool to secure the correct sized O-Ring. NAVSEA listed and approved for MIL-STD-2042C applications.

O-Ring Installation Tool, size 11 (2-channel)	Part#	0701-3560	
NSN: 5120-01-424-7866			
O-Ring Installation Tool, size 13 (4-channel)	Part#	0701-3570	
NSN: 5120-01-424-7867			
O-Ring Installation Tool, size 15 (6/8-channel)	Part#	0701-3580	
NSN: 5120-01-424-7868			
O-Ring Installation Tool, size 23 (31-channel)	Part#	0701-3590	
NSN: 5120-01-424-7866			
O-Ring Lube , 0.28 grams	Part#	0701-3710	

Rotary Mechanical Splice Tools



0799-2010

0799-2012

0701-3570

Part# 0799-2010

Part# 0799-2012

Part# 0799-2015

UV Curing Lamp w/Base NSN: 6250-01-420-6491 Part# 0700-8915

A UV curable adhesive is required by the rotary mechanical splice which is cured by an ultra violet light. The 0700-8915 assembly includes the UV Lamp and a custom designed base that holds the splices a specified distance from the light source to assure accurate curing of the adhesive.

Alignment Clip Tool

NSN: 5120-01-306-1967

The 0700-3020 alignment clip tool allows the installer to open the rotary mechanical splice's alignment clip and insert the ferrules so that they touch and align.

Splice Compression Tool NSN: 5120-01-376-7721

The 0700-3030 splice compression tool allows the installer to compress the springs that are part of the rotary mechanical splice and to install and remove the splice from the custom tray.

Rotary Mechanical Splice Polishing Tool NSN: 5120-01-328-1227

Part# 0700-4100

Part# 0700-3020

The 0700-4100 Rotary Mechanical Splice Polishing Tool will polish the glass ferrules to allow placement into the alignment mechanism. This unique design will allow water from the polishing procedure to be channeled away from the fixture, eliminating fixture "sticking" and allowing for a smoother polishing motion.



0700-3020

0700-8915

0799-2015

0701-3560



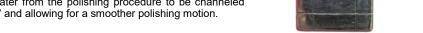
0700-3030

Part# 0700-3030



0700-4100





Call 1.757.518.8100 or visit www.kitcofiberoptics.com 1151 Azalea Garden Road, Norfolk, VA 23502 - Fax 1.757.518.9700

Rotary Mechanical Splice Tools

0700-1590

UV Adhesive NAVSEA Listed and approved/MIL-STD-2042C Part# 0700-1590

Used with Rotary Mechanical Splices and our 0700-8915 oven, this adhesive (MIL-A-24793) comes in a 10 gram bottle.



Index Matching Gel

Part# 0700-1595

This 1cc syringe of Index Matching Gel is used when installing the MIL-PRF-24623/4-1 rotary mechanical splice. This gel has an index of refraction amazingly similar to the glass used in fiber optic applications. When smeared between the endfaces of rotary mechanical splices or between connector endfaces, much less attenuation occurs due to index of refraction mismatch. NAVSEA listed and approved for MIL-STD-2042C and MIL-PRF-24623 applications.



Part# 0700-3130

Part# 0700-3150

Part# 0700-3065

900mm Buffer Stripper NSN: 5110-01-493-2210

The most popular buffer stripper on the market for 900mm tight buffered cable. This tool mechanically strips fiber coating with no nicks, cuts or scratches.

250mm/900mm Buffer Stripper

Preparation Tools

This durable .0055" (.14mm) factory set precision tool makes quick work of stripping even the toughest acrylate coated fibers from both 250mm and 900mm cables. The cutting surface is machine hardened, ensuring a smooth, clean stripping action.

Jacket Strip Tool

This economical Jacket Strip Tool is perfect for cutting outer jackets of a variety of cables. Adjustable from 10 to 30 AWG.

OFCC Jacket Strip Tool NSN: 5110-00-246-0975

Perfect for stripping 10 to 18 AWG (.75 to 4.0mm) cable. This jacket stripper has a spring-release handle and a cushioned grip. NAVSEA listed and approved for MIL-STD-2042C applications.

Outer Jacket Strip Tool NSN: 5110-01-419-3137

Strip the outer jacket of a fiber optic cable accurately and quickly without damaging the inside components. The outer jacket strip tool has an adjustable blade to cut a cable longitudinally as well as vertically. It is capable of handling cable diameters up to 1.0 inch. NAVSEA listed and approved for MIL-STD-2042C applications.







0700-1595









Part# 0700-3061

Part# 0700-1240







Call **1.757.518.8100** or visit www.kitcofiberoptics.com 1151 Azalea Garden Road, Norfolk, VA 23502 - Fax 1.757.518.9700

0700-3070

Micro Buffer Stripper NSN: 5110-01-612-4650

This precision tool is designed to strip 900mm fiber optic buffers. A cleaning brush and an extra replacement blade are included. NAVSEA listed and approved for MIL-STD-2042C applications.

Thermal Buffer Stripper

The 0700-3072 Thermal Buffer Stripper uses heat to soften plastic buffers and acrylate coatings to easily strip tough cables.

Micro/Thermal Buffer Stripper Accessories

125µm Blade Set 900µm Guide Insertion/Removal Tool Cleaning Brush


NSN: 5110-01-612-4651

Spring Lock Kevlar[™] Shears

Part# 0700-3080
Part# 0700-3085
Part# 0700-3090
Part# 0700-3092

Part# 0700-3070

Part# 0700-3072



0700-3085





0700-3315

Industrial Kevlar[™] Shears NSN: 5110-01-541-8746

Our new and improved Industrial Kevlar™ Shears, with hardened edge steel blades, are perfect for high volume terminations.

These high leverage Kevlar™ shears have a non-slip, serrated blade specifically designed to cut Kevlar™. They are made of hot-forged carbon steel and feature a safety device, a quick action spring release and a comfortable rubber-coated handle. NAVSEA listed and approved for MIL-STD-2042C applications.

Fibersure[™] Multipurpose Stripping Tool NSN: 5110-01-559-9272

KITCO Fiber Optics introduces our new Fibersure™ Multipurpose Stripping Tool. This is truly a one of a kind stripping tool! The Fibersure™ Stripping Tool is designed to remove 2.0mm to 3.0mm jacketed cable and 250µm and 900µm coated fibers.

Fibersure[™] Scribe

NSN: 5120-01-563-9273

This unique scribe is a KITCO innovation. Made of proprietary carbide tungsten and sharpened on both ends to a fine razor-sharp edge, the Fibersure™ Scribe's blade has twice the life of ordinary scribes. When the blade gets dull, simply remove and turn the blade around to continue scribing with precision. NAVSEA listed and approved for MIL-STD-2042C applications.

Replacement blades sold separately.





0700-3740

SHIPBOARD

0700-3072



Part# 0700-3321





0700-3080



0700-3125



Part# 0700-3750

Part# 0700-3315



NEW DESIGN



Debris Bottle NSN: 8125-01-563-1725

Disposing of Fiber Shards is of the utmost safety concern. These shards are very dangerous to health if swallowed, got in your eyes, or drawn into the lungs. They may have the same adverse effect as asbestos fibers - can cause cancerous changes. Our debris bottle will dispose of them properly.



Safety Glasses

NSN: 4240-01-561-7694

These "one size fits all" Safety Glasses are designed for installer comfort as well as safety. Each ear piece has a sliding handle to allow the installer to adjust the glasses for ultimate comfort and vision. The perfectly clear lenses with side shields protect the installers' eyes from UV (ultra violet) light and from flying glass debris. NAVSEA listed and approved for MIL-STD-2042C applications.

UV "Over Your Glasses" Safety Glasses

Our UV (ultra violet) blocking glasses serve the same function as the 0700-8810 glasses with one exception; these amber colored glasses will fit over the installers regular eye glasses.

Microtip Tweezers

NSN: 5120-00-247-0867

These extra sharp tweezers come in handy for untangling acrylate coated fibers in crowded communication boxes. Tweezers may also be used to remove tiny shards of glass that may have been inadvertently embedded in your skin.



Fiber Optic Safety Kit

This safety kit contains all of the equipment necessary to ensure a safe working area when terminating, splicing, and polishing fiber optic cables.

This kit contains the following:

- Eye Loupe, 10X
- Safety Glasses
- Microtip Tweezers
- Alcohol Pads
- Debris Bottle
- Safety Mat

Part# 0700-8850

Part# 0700-9977

Part# 0700-8810

Part# 0700-1570

Part# 0700-8911





safety matters SAFETY FIRST

SHIPBOARD



0700-8810







0700-8911

Call 1.757.518.8100 or visit www.kitcofiberoptics.com 1151 Azalea Garden Road, Norfolk, VA 23502 - Fax 1.757.518.9700

FIBER OP

Polishing Tools

M29504/14 and M29504/15 Polishing Tool NSN: 5120-01-419-3142

The 0701-4100 Precision Polishing Tool is designed to polish the M29504/14 and M29504/15 (ceramic pin and socket termini). Manufactured to hold the termini perpendicular to the polishing paper, this fixture minimizes fiber undercut to allow for higher mechanical performance. Specifications dictate that this fixture is to be used in all singlemode and multimode applications involving MIL-STD-2042C.

The ProFixture NSN: 6080-01-563-1720

The ProFixture is a must have for the professional fiber optic installer. Made of machine hardened tungsten, the ProFixture will not grind away during polishing. Less expensive fixtures leave a residue (actual fixture material) that can scratch and contaminate the fiber endface which can cause increased dB loss and less reliable performance. The ProFixture pays for itself by eliminating costly repairs due to faulty terminations and is designed to be used with ST, SC and FC connectors and most 2.50mm ferruled connectors. The center hole diameter is held to a 2 ten-thousandths of an inch tolerance to maintain the ferrule perpendicular to the polishing surface. The ProFixture is NAVSEA listed and approved for MIL-STD-2042C applications.

Universal 1.25mm Polishing Tool

This universal polishing puck can be used to polish any 1.25mm ferruled connector, (LC or MT-RJ) and is made of tempered stainless steel which will last for years. A precision hole will hold the connector ferrule tightly to prevent uneven polishing.

Economical LC Polishing Tool

This economical LC polishing puck can be used to polish any LC connector and is made of a copolymer plastic. A precise footprint will hold the connector ferrule tightly to prevent uneven polishing.



Glass Polishing Plate NSN: 6080-01-377-4502

The 0700-4110 polishing plate is used in conjunction with the polishing film to accomplish the polish in accordance with MIL-STD-2042C.

Resilient Polishing Pads

New Address

These polishing pads are used in accordance with MIL-STD-2042C to accomplish a domed endface polish.

Resilient Pad, 70 Durometer w/Acrylic Plate NSN: 5130-01-540-2937 Resilient Pad, 70 Durometer NSN: 5130-01-563-4837 Resilient Pad, *90 Durometer NSN: 3460-01-646-3863

*The 90 durometer resilient pad is used for 1.25mm, small form factor (LC, MU, MT-RJ) connectors.

Part# 0701-4100

Part# 0700-1740

Part# 0700-1735

Part# 0700-1725

Part# 0700-2000

Part# 0700-2002

Part# 0700-2045



0701-4100

0700-1740



0700-1735



0700-1725



0700-4110



0700-2000





Polishing Films

Polishing Film – Alumina Oxide (AO) and Diamond (5.5" x 5.5" sheets)

**0.3um AO Mylar-Backed Film		Part# 0700-2611
**1.0um AO Mylar-Backed Film	NSN: 5350-01-626-2526	Part# 0700-2621
**0.3um AO Paper-Backed Film		Part# 0700-2510
**8.0um AO Mylar-Backed Film		Part# 0700-2570
3.0um AO Mylar-Backed Film		Part# 0700-2710
**5.0um AO Foam-Backed Film	NSN: 5350-01-420-1454	Part# 0700-2663
**0.1um Diamond Film, 10 per pkg	NSN: 5350-01-545-0206	Part# 0700-2720
0.1um Diamond Film, 3 per pkg	NSN: 5350-01-563-5475	Part# 0700-2803
0.1um Diamond Film, per sheet	NSN: 5350-01-539-0516	Part# 0700-2802
0.5um Diamond Film, 10 per pkg	NSN: 5350-01-552-8188	Part# 0700-2800
1.0um Diamond Film, 10 per pkg		Part# 0700-2805
**Ultrafine Polishing Film (5" round), per sh	leet	
	NSN: 5350-01-539-0549	Part# 0700-2850

Unless otherwise noted, all polishing films are sold in packages of 50 **NAVSEA listed and approved for MIL-STD-2042C applications

Advanced Polishing Solution (Slurry) 4 ounces

Part# 0700-2860

Alumina Oxide Film

Diamond Film

Polishing Film	Colors:
0700-2611	White
0700-2621	Purple
0700-2510	Suede
0700-2570	Dark Grey
0700-2710	Pink
0700-2663	Gray/Slate
	-

0700-2720 0700-2803 0700-2802 0700-2800 0700-2805 0700-2850

Olive Green Olive Green Olive Green Off White/Slate Purple Clear








Epoxy NAVSEA Listed and approved/MIL-STD-2042C Part# 0700-5035 NSN: 8040-01-421-3510

The epoxy mini 6-pack is a two-part system that uses a resin and a hardener. Conveniently packaged in six 1gram packages, this epoxy cures in 10 to 30 minutes at 120°C.



0700-3815

0700-5035



0700-3810

Fibersure Fiber Optic Adhesive NSN: 6099-01-563-8571 Fibersure Fiber Optic Primer, Non-Hazmat NSN: 6099-01-563-8574

Part# 0700-3810

Part# 0700-3815

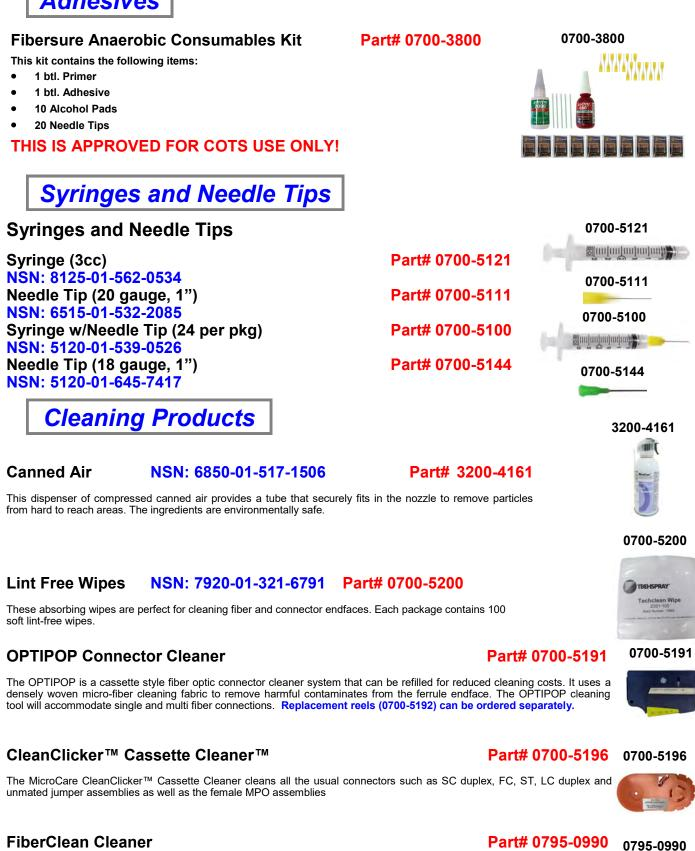
The Fibersure anaerobic adhesive system is a two-part system that uses a non-hazmat primer and adhesive. Specially formulated for fiber optic cable, this system provides strong adhesion within seconds to ceramic, stainless steel and most polymer ferrules. Anaerobic adhesives have many advantages which include: quick adhesion for immediate polishing, long-term reliability and repeatability.

APPROVED FOR EMERGENCY SHIPBOARD COTS USE ONLY!









The FiberClean Cleaner, used to clean the fiber optic connector/termini endface, is compact and can be reloaded over and over, making it cost effective to use. The dispenser protects the reel from dirt and moisture before use, extending the life and quality of the cleaner.



New

56

Cleaning Products

QbE[®] Lint Free Wipe

The QbE[®] Lint Free Wipes are designed with a precision wipe platform built onto the side of the box to provide 100% endface coverage ensuring removal of all debris - even on connector edges. 200 sheets per box.

Alcohol Pads

These alcohol soaked pads are placed in most of our fiber optic tool kits so that the installer will be able to immediately use the kit. Liquid alcohol is not included in our kits because of the hazardous materials restrictions. These wiping pads are saturated with optically pure 99% anhydrous reagent isopropyl alcohol, perfect for cleaning polishing pads, tools and connector endfaces.

Single Alcohol Pad Case of 50 Alcohol Pads

NSN: 6510-01-543-5190 NSN: 6850-01-561-8896

Isopropyl Alcohol

This 99% anhydrous reagent isopropyl alcohol contains the same fluid that is in our alcohol pads, 0700-9760. This alcohol comes in a 16 ounce bottle and is used in conjunction with our 0700-9750 pump dispenser.

Alcohol Pump Dispenser

This pump dispenser allows easy access to alcohol, while protecting its purity. By pressing the top, a small amount of alcohol rises and sits in the reservoir bowl. A one-way valve seals and protects the inside contents from contamination. This dispenser also has a locking spill proof top and a label clearly marked as "ALCOHOL"

NSN: 4930-01-561-7695

Cleaning Wire

Used to push broken fibers out of fiber optic connectors, the 0700-3210 cleaning wire will salvage connectors by clearing them to allow prepared fiber to be re-inserted.

Cleaning Kit NSN: 6080-01-651-8502

TECHSPRAY

The 0700-5430 contains all the materials you need to clean the M29504 termini, and the SC, ST and LC connectors and M29504/14 and /15 termini.

Part# 0700-5190

Part# 0700-9765 0700-5150

Part# 0700-9760



0700-9750

0700-3210



Part# 0700-5430

0700-5190



0700-9760



SHIPBOARD



New

Part# 0700-9750

Call 1.757.518.8100 or visit www.kitcofiberoptics.com 1151 Azalea Garden Road, Norfolk, VA 23502 - Fax 1.757.518.9700

NSN: 9505-01-540-1468

Part# 0700-3210

Part# 0700-5150



Cleaning Products

Field Cleaning Kit

Part# 0700-5387

The 0700-5387 contains all the materials you need to clean any 2.5mm ferruled connector — ST, SC and FC.

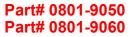


NAVSEA approved Consumables Kits

NAVSEA Consumables Kits (for M83522/16 connectors, M29504/14 and M29504/15 termini pins and sockets)


The polishing technique outlined in the latest version MIL-STD-2042C requires three polishing papers instead of the traditional two; using $0.1\mu m$, mylar-backed, diamond paper on a 70 durometer resilient pad. These kits come in a soft reusable storage bag. Our multimode and singlemode consumable kit contain material to perform approximately 100 terminations.

Multimode Singlemode NSN: 6080-01-449-9157 (includes 70 durometer pad)









Dust Caps

New

Used to protect fiber optic endfaces from dust, dirt, and scratches, dust caps will prolong the life of your fiber optic system.

(1) ST/SC/Termini Ferrule Dust Cap, Clear NSN: 5340-01-499-5899 (2) ST Coupling Adapter Dust Cap, Yellow NSN: 5430-01-657-7958	Part# 0700-9815 Part# 0700-9820
(3) LC Coupling Adapter Dust Cap, White (10 per pkg) NSN: 5340-01-608-8055	Part# 0700-9822
(4) Universal 1.60mm Ferrule Dust Cap, Yellow	Part# 0700-9827
(5) Universal 1.25mm Ferrule Dust Cap, White (100 per pkg)	Part# 0700-9828
(6) Universal 2.50mm Ferrule Dust Cap, Clear	Part# 0700-9835
(7) Universal 2.50mm Ferrule Dust Cap w/Lanyard, White	Part# 0700-9840

Unless otherwise noted, all dust caps are sold individually





Part# 0700-5185

STICKLERS[®] Cleanwipes[™]

This lint-free fiber connector cleaner is hermetically sealed in a foil pouch and is ideal for use in harsh environments. The cleaning pad can be used to clean connector endfaces whether dry or moistened with fiber preparation fluid. Sold in a package of 50.

Fiber Optic Connector Cleaner

This specially formulated non-hazardous fiber cleaning fluid eliminates unwanted film residue on fiber optic enfaces after cleaning.

Fiber Preparation Fluid NSN: 6850-01-546-4699

The 0700-9755 Fiber Preparation Fluid is engineered to provide a non-flammable, non-hazardous cleaner for use on fiber after stripping, prior to termination or fusion splicing, and for cleaning connector endfaces after polishing. The fluid is packaged in a unique spill proof container with a saturator dispenser tip to provide fast and easy hands-free cleaning, and provides over 400 cleanings per container.

STICKLERS[®] Benchtop Cleanwipes™ NSN: 7620-01-547-6547

These wipes are made from lint-free polyester fabric to provide a stronger, softer and more absorbent wipe than the traditional cellulose wipe. Each mini-tub contains 90 perforated 4" x 2" wipes. The CleanWipes™ package is rugged and spill proof, and protects the wipes from moisture and dust.

Cleaning Sticks

These cleaning sticks come in 4 different versions for use with M28876 plugs and receptacles, Hermaphroditic connectors, D38999 connectors, MIL-PRF-29504 termini, and SC, ST, FC and LC connectors and adapters.

2.50mm Pin Cle NSN: 6070-01-5	aning Stick, 50 per 53-2258	pkg - SC, ST, FC	connectors	Part# 0700-5390
	Cleaning Stick, 50	per pkg - SC, ST,	FC adapters	Part# 0700-5391
	ng Stick, 50 per pkg	g - MIL-PRF-29504,	MIL-DTL-38999	Part# 0700-5392
	ng Stick, 50 per pkg	g - MT-RJ, LC conr	nectors	Part# 0700-5393
	ng Stick, 50 per pkg	g - SMA, MPT, Bicc	onic connectors	Part# 0700-5394
	ton Tip Stick - 100/	/package		Part# 0701-5201
0700-5390	0700-5391	0700-5392	0700-5393	0700-5394



STICKLERS

0701-5201

ST CKLERS

TCKLERS



STICKLERS

Call 1.757.518.8100 or visit www.kitcofiberoptics.com 1151 Azalea Garden Road, Norfolk, VA 23502 - Fax 1.757.518.9700

0700-5185









0700-5165



STICKLERS

Part# 0700-5175

Part# 0700-9755

Part# 0700-5165





Part# 0795-0995

Part# 0795-0996

Ferrule Mate™ Cleaner

Specially designed for the field technician, the Ferrule Mate[™] Cleaner offers a fast, automated way to clean fiber connectors without having to manually change cleaning tips or use special chemicals or tools. Self-advancing cleaning ribbon speeds up cleaning time while ensuring superior results. Each compact and easy to use cleaner performs over **300 cleaning applications** and cleans both PC and angle PC connectors. Available in the SFM-250 model for 2.50mm SC, ST, and FC connectors and adapters and the SFM-125 model for 1.25mm LC and MU connectors and adapters.

Ferrule Mate[™] 2.50mm Ferrule Mate[™] 1.25mm

0795-0995




0795-0996



IBC[™] Cleaner

The IBC[™] Cleaners are mechanical cleaning tools designed to clean connector endfaces while installed in adapters. The IBC[™] cleaning tools use a novel dry cleaning strand to gently sweep and lift away dust and residues from the connector endface. Each compact and easy to use cleaner performs over **525 cleaning applications** and cleans both PC and angle PC connectors.

2.50mm Cleaner - SC, ST, FC, connectors and TFOCA terminiPart# 0700-53961.25mm Cleaner - MT-RJ, MU, LC connectorsPart# 0700-53972.00mm Cleaner - MIL-PRF-29504 terminiPart# 0700-53981.60mm Cleaner - MIL-DTL-38999 terminiPart# 0700-53992.50mm Cleaner - SC connectors and adaptersPart# 0700-5450



CleanBeam Mil Kit

Part# 0700-5425

The CleanBeam Mil Kit is designed to provide the highest level of cleaning for military, tactical, shipboard and commercial fiber optic plugs and sockets. The CleanBeam wet-to-dry cleaning system provides superior cleaning results while eliminating unwanted film residue on glass surfaces, improving system performance, and preventing damage to expensive equipment and testers.

This kit contains the following:

- STICKLERS™ Fiber Optic connector cleaner
- QbE[®] lint free wipes
- 2.50mm cleaning stick, 50 per pkg SC, ST, FC connectors
- 2.50mm cleaning stick, 50 per pkg SC, ST, FC adapters
 - 1.60mm cleaning stick, 50 per pkg MIL-PRF-29504 and MIL-DTL-38999



Call **1.757.518.8100** or visit www.kitcofiberoptics.com 1151 Azalea Garden Road, Norfolk, VA 23502 - Fax 1.757.518.9700

Measurement Quality Jumpers

Why use MQJs?

Consistency, repeatability, flexibility, and accuracy. Even though the power meter is "zeroed-out" before being attached to the cable to be tested, the quality of reference cables can greatly affect your testing results. The use of MQJs minimizes harmful effects. MQJs fall within a testing range that ensures no matter which MQJ you use, your results will be consistent and repeatable. If various tests must be performed at different times, the results will be consistent results.

What are MQJs?

MQJs (Measurement Quality Jumpers) are reference cables or test jumpers that are manufactured and tested to meet the highest levels of optical performance, while allowing repeatability and flexibility in testing fiber. An MQJ will not pass a sub-standard component or link, nor will it fail a good component or link.

Why is the one jumper method prescribed?

Many installers use the two (or three) jumper reference method for all of their testing requirements, regardless of the cable plant configuration. The two (or three) jumper reference methods can, however, understate the actual link loss. The one jumper reference method will approximate the installed performance loss more closely and will result in the safest and most conservative test results. In accordance with MIL-STD-2042C, part 6, the one jumper reference method is the correct method for measuring link loss. This procedure is also the accepted method for measuring link loss according to ANSI-TIA 568.C.0-2, Annex E in accordance with TIA 526-7, Annex A, Method A-1 for singlemode applications, and TIA 526-14-B, Annex A, Method A-1 for singlemode applications.

Manufacturing and verifying MQJs

In order to manufacture MQJs, extensive testing verification procedures must be followed. During the test procedure, each cornector is mated and de-mated 10 times. Not only must an MQJ fall within the range mentioned in Table 1 on the following page, it must also consistently fall within these prescribed ranges. The mean and standard deviation of these measurements are calculated and verified to fall within these prescribed ranges. The navy requires MQJs to be manufactured using connectors made in accordance with MIL-C-83522/16, MIL-PRF-28876 or MIL-PRF-29504/14 and MIL-PRF-29504/15 specifications. The fiber must meet MIL-PRF-49291 specifications and the jacketed cable must meet MIL-PRF-85045 criteria.

In conclusion

KITCO has chosen to take the lead and is committed to ensure that fiber optic testing be performed solely with the use of the highest quality test jumpers - MQJs. The benefits of using MQJs are clear; consistency, repeatability, flexibility and accuracy!

Loss Acceptance Criteria for MQJs					
Multimode 62.5/125µm	Multimode 50/125µm	Singlemode 8.3/125µm			
End Connection MIL-C-83522/16 Acceptable Loss (dB) 0.00 < BST < 0.35 Standard Deviation (dB) .05 (max)	End Connection MIL-C-83522/16 Acceptable Loss (dB) 0.00 < BST < 0.35 Standard Deviation (dB) .05 (max)	End Connection MIL-C-83522/16 Acceptable Loss (dB) 0.00 < BST < 0.35 Standard Deviation (dB) .10 (max)			
End Connection MIL-T-29504/14 Pin Acceptable Loss (dB) 0.00 < BC < 0.70 Standard Deviation (dB) .05 (max)	End Connection MIL-T-29504/14 Pin Acceptable Loss (dB) 0.00 < BC < 0.70 Standard Deviation (dB) .05 (max)	End Connection MIL-T-29504/14 Pin Acceptable Loss (dB) 0.00 < BC< 0.70 Standard Deviation (dB) .05 (max)			
End Connection MIL-T-29504/15 Socket Acceptable Loss (dB) 0.00 < BC < 0.70 Standard Deviation (dB) .05 (max)	End Connection MIL-T-29504/15 Socket Acceptable Loss (dB) 0.00 < BC < 0.70 Standard Deviation (dB)	End Connection MIL-T-29504/15 Socket Acceptable Loss (dB) 0.00 < BC < 0.70 Standard Deviation (dB) .05 (max)			
End Connection MIL-S-24623 Splice Acceptable Loss (dB) 0.00 < BC < 0.30 Standard Deviation (dB) .05 (max)	The Navy requires The use of MQJs (Measurement Quality Jumpers) in accordance with the NAVSEA Drawing #'s	End Connection MIL-S-24623 Splice Acceptable Loss (dB) 0.00 < BC < 0.30 Standard Deviation (dB) .05 (max)			
End Connection TIA 604-10/LC Acceptable Loss (dB) 0.00 < BST < 0.35 Standard Deviation (dB) .05 (max)	6877804 and 8324329 when testing shipboard based optical fiber cable plants per MIL-STD-2042C. MQJs are available for both multimode (62.5/125 and 50/125) and single- mode enhanced applications.	End Connection TIA 604-10/LC Acceptable Loss (dB) 0.00 < BST < 0.35 Standard Deviation (dB) .10 (max)			

SHIPBOARD

New Address

Measurement Quality Jumpers

NAVSEA Drawings for Multimode MQJs						
NAVSEA Drawing#	<u>NSN</u>	Description	<u>Length</u>	Part#		
6877804-01	6020-01-417-1963	ST-ST, 62.5/125µm	50 meters	KFO 60110		
6877804-02	6020-01-425-9732	ST-RMS, 62.5/125µm	50 meters	KFO 60210		
6877804-03	6020-01-417-1964	ST-pin, 62.5/125µm	50 meters	KFO 60310		
6877804-04	6020-01-417-1967	ST-socket, 62.5/125µm	50 meters	KFO 60410		
6877804-05	6020-01-417-5230	ST-ST, 62.5/125µm	1 meter	KFO 60510		
6877804-06	6020-01-425-9721	ST-RMS, 62.5/125µm	1 meter	KFO 60610		
6877804-07 6877804-08	6020-01-417-5244 6020-01-418-6285	ST-4 fiber plug, 62.5/125µm ST-4 fiber receptacle, 62.5/125µm	1 meter 1 meter	KFO 60710 KFO 60810		
6877804-09	6020-01-425-9727	ST-8 fiber plug, 62.5/125µm	1 meter	KFO 60910		
6877804-10	6020-01-425-9730	ST-8 fiber receptacle, 62.5/125µm	1 meter	KFO 61010		
6877804-12	6625-01-495-7550	ST-31 fiber plug, 62.5/125µm	1 meter	KFO 61210		
6877804-13	6625-01-495-7552	ST-31 fiber receptacle, 62.5/125µm	1 meter	KFO 61310		
6877804-14	6020-01-692-6310	ST-LC, 62.5/125µm	50 meters	KFO 61410		
6877804-15	6020-01-692-6302	ST-LC, 62.5/125µm	1 meter	KFO 61510		
8324329-01	6060-01-607-2009	ST-ST, 50/125µm	50 meters	KFO 65110		
8324329-02	N/A	ST-pin, 50/125µm	50 meters	KFO 65310		
8324329-03	N/A	ST-socket, 50/125µm	50 meters	KFO 65410 KFO 65510		
8324329-04 8324329-05	6060-01-607-2617 6060-01-607-2622	ST-ST, 50/125µm ST-8 fiber plug, 50/125µm	1 meter 1 meter	KFO 65910 KFO 65910		
8324329-06	6060-01-607-2022	ST-8 fiber receptacle, 50/125µm	1 meter	KFO 65010		
		ngs for Singlemode Enhanced M	QJs			
NAVSEA Drawing#	NSN	Description	Length	Part#		
NAVSEA Drawing#	<u>IN SIN</u>		Length	<u>Part#</u>		
6877804-01SME	6625-01-498-9987	ST-ST, 9.0/125µm	50 meters	KFO 60130		
6877804-03SME	6625-01-498-9980	ST-pin, 9.0/125µm	50 meters	KFO 60330		
6877804-04SME	6625-01-498-9988	ST-socket, 9.0/125µm	50 meters	KFO 60430		
6877804-05SME 6877804-07SME	6625-01-498-9998 6625-01-496-9904	ST-ST, 9.0/125µm ST-4 fiber plug, 9.0/125µm	1 meter 1 meter	KFO 60530 KFO 60730		
6877804-08SME	6625-01-496-9906	ST-4 fiber receptacle, 9.0/125µm	1 meter	KFO 60830		
6877804-09SME	6625-01-496-9913	ST-8 fiber plug, 9.0/125µm	1 meter	KFO 60930		
6877804-10SME	6625-01-496-9910	ST-8 fiber receptacle, 9.0/125µm	1 meter	KFO 61030		
6877804-12SME	6625-01-496-9911	ST-31 fiber plug, 9.0/125µm	1 meter	KFO 61230		
6877804-13SME	6625-01-496-9912	ST-31 fiber receptacle, 9.0/125µm	1 meter	KFO 61330		
6877804-14SME	6020-01-692-6309	ST-LC, 9.0/125µm	50 meter	KFO 61430		
6877804-15SME	6020-01-926-6307	ST-LC, 9.0/125µm	1 meter	KFO 61530		
	Multimode Co	ommercial Certified MQJs (CCMQ	(J)			
Description			<u>Length</u>	Part#		
ST-socket, 62.5/125µm			1 meter	KFO 10026		
ST-pin, 62.5/125µm			1 meter	KFO 10027		
SC-LC, 62.5/125µm			1 meter	KFO 12127		
ST-SC, 50/125µm			1 meter	KFO 15361		
ST-LC, 50/125µm			1 meter	KFO 13064		
LC-LC, 62.5/125µm			1 meter	KFO 15677		
SC-SC, 62.5/125µm			1 meter 1 meter	0705-5320 0705-5330		
ST-SC, 62.5/125µm				0705-5330		
	Singlemode Enhance	ced Commercial Certified MQJs (CCMQJ)			
Description			<u>Length</u>	Part#		
ST-socket, 9.0/125µm			1 meter	KFO 10024		
ST-pin, 9.0/125µm			1 meter	KFO 10025		
SC-LC, 9.0/125µm			1 meter	KFO 12128		
LC-LC, 9.0/125µm			1 meter	KFO 13609		
SC-SC, 9.0/125µm			1 meter	0705-5325		
ST-SC, 9.0/125µm			1 meter	0705-5331		

NOTE: Not all connector types are listed. Any of the <u>CCMQJs</u> can be customized to meet your specific interface and length requirements, please call for details.

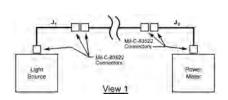


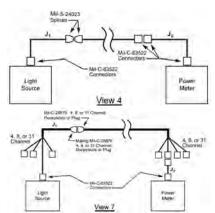
Call 1.757.518.8100 or visit www.kitcofiberoptics.com 1151 Azalea Garden Road, Norfolk, VA 23502 - Fax 1.757.518.9700

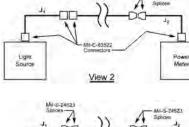
Measurement Quality Jumpers

Reference Cable Set-Up Configuration NAVSEA Drawing#'s 6877804 and 8324329

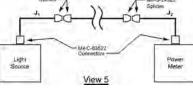
These charts depict how MQJs should be set up in relation to an approved light source and power meter. Refer to these charts to utilize MQJs to check for link loss of fiber plants aboard Navy vessels.

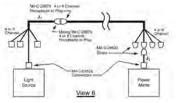


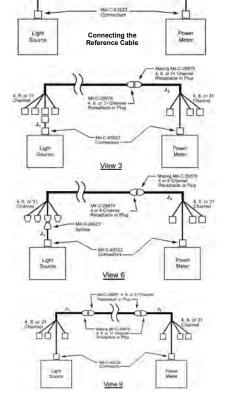




Mil-5-14623







Termination at Light Source End	Source Jumper J₁ Configuration	Termination at Power Meter End	Source Jumper J ₂ Configuration	View Figure:
M83522/16	А	M83522/16	А	1
M83522/16	А	M24623	В	2
M83522/16	A	M28876 ^{4-Channel Plug} (Receptacle)	C(D)	
M83522/16	А	M28876 ^{8-Channel Plug} (Receptacle)	E(F)	3
M83522/16	А	M28876 ^{31-Channel Plug} (Receptacle)	G(H)	1
M28876 4-Channel Plug (Receptacle)	C(D)	M83522/16	А	
M28876 ^{8-Channel Plug} (Receptacle)	E(F)	M83522/16	А	7
M28876 ^{31-Channel Plug} (Receptacle)	G(H)	M83522/16	А	1
M28876 4-Channel Plug (Receptacle)	C(D)	M28876 4-Channel Plug (Receptacle)	C(D)	
M28876 ^{8-Channel Plug} (Receptacle)	E(F)	M28876 ^{8-Channel Plug} (Receptacle)	E(F)	9
M28876 ^{31-Channel Plug} (Receptacle)	G(H)	M28876 ^{31-Channel Plug} (Receptacle)	G(H)	1
M24623	В	M83522/16	А	4
M24623	В	M24623	В	5
M24623	В	M28876 4-Channel Plug (Receptacle)	C(D)	6
M24623	В	M28876 8-Channel Plug (Receptacle)	E(F)	6
M28876 4-Channel Plug (Receptacle)	C(D)	M24623	В	8
M28876 ^{8-Channel Plug} (Receptacle)	E(F)	M24623	В) °



Measurement Quality Jumper Test Set

Multimode Power Meter/Light Source Test KitMultimode/Singlemode Power Meter/Light Source Test KitReplacement Multimode MQJNSN: 6070-01-417-5230Replacement Singlemode MQJNSN: 6625-01-498-9998

Eliminate Costly Rework

Link loss testing is a critical part of ensuring that any fiber optic installation meets the desired performance criteria. Many installers are not aware of the importance of this testing, or of the need to use only Measurement Quality Jumpers to ensure accuracy.

KITCO Fiber Optics developed these test kits for the U.S. Navy. Reference cables used for link loss testing must use the components listed in NAVSEA Drawing# 6877804.

MQJs are manufactured using high quality connectors with ceramic zirconia ferrules. Our strict assembly and testing procedures allow us to certify only cables that fall within a .01dB to .35dB loss range with a consistency of .05dB standard deviation. Because of these tolerances, an MQJ will correctly reject a link that does not meet the prescribed standards.

The 0701-7045 includes three 1-meter 6877804-05 ST-ST multimode MQJs as well as a precision light source and power meter with .01dB resolution. The light source and power meter are high quality devices that not only pass the required Couple Powered Ratio (CPR) value but have also been approved for use by the U.S. Navy.

The 0701-8045 includes three 1-meter 6877804-05 ST-ST multimode MQJs and three 1-meter 6877804-05SME ST-ST singlemode MQJs and the same precision light source and power meter that comes with the 0701-7045 plus a dual laser source which has been approved for use by the U.S. Navy to conform with their Couple Powered Ratio (CPR) value .

The 0701-7045 kit contains the following:

- Multimode LED Source
- Quad Power Meter
- MQJ Power Loss Manual
- ST-ST Adapter
- Alcohol Pads
- *Micro Swabs (10 ea.)
- Multimode ST-ST MQJs
- Soft Case

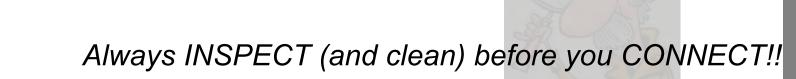
*When purchased outside of this kit; the micro swabs are packaged only in bags of 100

The 0701-8045 kit contains the following:

- Multimode LED Source
- Singlemode Lase Source
- Quad Power Meter
- MQJ Power Loss Manual
- ST-ST Adapter
- Alcohol Pads
- *Micro Swabs (10 ea.)
- Multimode ST-ST MQJs
- Singlemode ST-ST MQJs
- Hard Case

*When purchased outside of this kit; the micro swabs are packaged only in bags of 100

Use the KITCO MJQ Light Source and Power Meter Test Kits to ensure that your installations meet the required performance criteria.





Part# 0701-7045

Part# 0701-8045

Part# KFO 60510



Testing Equipment

Talk Sets

These Voicelink[™] Talk Sets provide the installer or test technician with a quick and simple voice communication link over a single optical fiber. Available in a combination singlemode/multimode fiber talk set, options include either a push-to-talk remote speaker/mic. or a VOX unit with a headset and boom mic. Sold as a pair, the talk sets include a hard sided waterproof carrying case, instruction manual, 2 base units and 2 remote speaker/mics or VOX units.

Push-to-Talk (remote speaker headset) Hands Free (VOX and headset w/boom mic)



Visual Fault Finder (VFL)

This Visual Fault Finder (VFL) is an ideal tool to aid in identifying broken fiber optic cables and fiber optic cables with excessive bends. The VFL can also be used to perform continuity checks and aid in the successful termination of pre-stub (pre-polished) fiber optic connectors. The universal adapter accepts any 2.50mm ferrule (other adapters available), allowing a 650nm, Class IIIA (<5mW) laser light to be injected into a fiber. This light enables breaks or sharp bends in a cable to be identified 6-7km away on a singlemode fiber and 4-5km away on multimode fiber.

VFL w/Universal 2.50mm Adapter NSN: 5120-01-578-3509 VFL w/Universal 1.25mm Adapter 1.25mm Adapter (red) NSN: 6060-01-646-2739

2.00mm Adapter (white) 1.60mm Adapter (blue) 1.25mm/1.60mm Adapter w/lanyard



Part# 0705-7087

Part# 0705-7088



0705-7080

0705-7088

Optical Loss Tester

Characterizing the insertion loss and return loss of your fiber has never been so easy! Testing fiber optic cable in the field is a time consuming and complicated process, but the 0705-5450 and 0705-5455 simplify acceptance testing by automating the measurement process, informing the user of PASS/FAIL condition on the fiber under test based on user thresholds. Each unit is housed in a rugged rubberized protective case that can stand up to the rigors of the shipboard or field environment. The large backlit screen and sealed membrane panel enable the unit to be used in the harshest of environments. The internal rechargeable batteries provide a continuous 8 hours of operation on a full charge.

Each tester comes with a hard carrying case, instruction manual, data transfer cable, Report Writer software, mandrel wrap, AC adapter/ charger, and SC, ST, and FC Universal Connector Interface (UCI) and Snap-On Connector (SOC) adapters.

Multimode 850nm/1300nm Optical Loss Tester NSN: 6650-01-508-2419 Singlemode 1310nm/1550nm Optical Loss Tester NSN: 6650-01-508-2438



Part# 0705-5455





0705-6020

0705-6040

Navy Approved Light Source/Power Meter Set **Meets Required CPR Value**

TECHLITE[™] series of test sets allows technicians to perform precise optical testing in the field. The meter, when operated in absolute power mode, is used to determine the level of optical power being emitted from a transmitter. In relative mode, the meter is used with the included light source to perform fiber loss measurements or splice tuning operations. The meter, in absolute mode, will store the zero reference reading for all four wavelengths independently in non-volatile memory. This allows all zero reference to be taken at one time and also allows the unit to be turned off while moving between locations to preserve battery life. The light source and power meter are high quality devices that not only pass the required Couple Powered Ratio (CPR) value but have been also approved for use by the U.S. Navy.

Shipboard Multimode OTDR/MQJ Test Set

The 0701-8900 OTDR/MQJ Kit contains the Viavi OTDR T-BERD 4000 Mainframe OTDR system and the appropriate ST-to-ST multimode MQJ's (Measurement Quality Jumpers) launch cables, coupling adapters, and the cleaning supplies to allow the installer to verify cable attenuation in accordance with MIL-STD-2042C. A quad (multimode, 850nM/1300nM and singlemode, 1310nM/1550nM) module and other MQJ-OTDR launch cables may be purchased separately.

This kit contains the following:

- M83522/17-NY Singlemode ST-ST Adapter
- SC-ST Hybrid Coupler
- MQJ, ST-ST, 50 meters, Multimode •
- T-BERD 4000 Mainframe OTDR System •
- Multimode 850nM/1300nM Module
- FiberTrace Software
- **Alcohol Pads**
- Lint Free Swabs, 100 per pkg
- Soft Carrving Case

Please refer to the MIL-STD-2042C for exact details concerning the use of OTDRs and other test equipment.

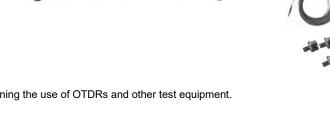
Multimode/Singlemode OTDR/MQJ Test Set

The 0701-8950 OTDR/MQJ Kit contains the Viavi OTDR T-BERD 4000 Mainframe OTDR system and the appropriate ST-to-ST multimode/ singlemode MQJ's (Measurement Quality Jumpers) launch cables, coupling adapters, and the cleaning supplies to allow the installer to verify cable attenuation.

This kit contains the following:

- M83522/17-NY Singlemode ST-ST Adapter
- SC-ST Hybrid Coupler
- MQJ, ST-ST, 50 meters, Multimode
- MQJ, ST-ST, 50 meters, Singlemode
- T-BERD 4000 Mainframe OTDR System
- Quad 850nM/1300nM and 1310nM/1550nM Module
- FiberTrace Software
- Alcohol Pads
- Lint Free Swabs, 100 per pkg
- Soft Carrying Case









Part# 0701-8950

SHIPBOARD

Call 1.757.518.8100 or visit www.kitcofiberoptics.com 1151 Azalea Garden Road, Norfolk, VA 23502 - Fax 1.757.518.9700

Part# 0705-5347



Testing Equipment

Navy Approved Optical Loss Test Set (OLTS) and Optical Return Loss Meter (ORLM) Part# MAX-945-NAV-M2042-KIT

No need to buy separate Multimode and Single mode Testers anymore! Also performs Single Mode ORL. Only unit available in the market that is:

- Approved for MIL-STD-2042C compliance and for Multimode and Single Mode Insertion Loss (IL) and Single Mode Optical Return Loss (ORL) Testing. Including the following MIL-STD-2042-6C Test Methods:
 - 6C1 Cable Assembly Link Loss Test
 - 6E1 Cable Topology End-to-End Attenuation Test
 - 6K1 Cable Assembly Return Loss Test
 - 6L1 Cable TOPOLOGY End-to-End Return Loss Test
- Navy Shipboard Fiber Optics Recommended Test Equipment List Approved TS-0004, TS-0004, TS-0005
- Only Test equipment available and approved to GPETE SCAT 4960
 Replaces both SCAT 4952 and SCAT 4954
- Meets requirements of Mil-STD-1678A and Navy Multimode and Single Mode Launch conditions. 6401 Single mode optical loss test set (OLTS) performance requirements Configuration A and Configuration B
 - 6402 Multimode optical loss test set (OLTS) performance requirements
- Includes Cleaning material complaint to Mil-STD-2042-6C Method
- Includes Inspection Probe complaint to 6M1 Fiber Optic Connector Inspection and Cleaning (Inboard Only)
- Includes required single strand Multimode and Single Mode MQJs compliant to NAVSEA Drawing 6877804-05, 6877804-05SME, 6877804-15 and 6877804-15SME

Features	Benefits	Value
All-in-one design (source, power meter, return loss meter)	No need to purchase and use separate units. Improves test cycle time and reduces equipment logistics	
Equipment approved by Navy technical authority	Produces results accepted by Navy Supervisor/Shipyard representative	
Supports multiple Navy fiber optic test methods with built in software for recording results	Configured to support required Navy test methodology in MIL-STD 2042	Best Value on Market
Includes Navy required measurement quality launch cables (MQJs)	Kitted with 4 sets of certified simplex MQJ's; others available when purchasing MAX-945-NAV-M2042-KIT	and
Supported with Navy certified training	KITCO is the certified trainer for performing all aspects of shipboard fiber optics	One-Stop-Shopping
Other accessories available	Can be supplied with additional products (i.e. fiber end-face inspection probe) that improve the functionali- ty of the MAX-945-NAV-M2042-KIT	



MIL-PRF-28876 Fiber Optic Connector

Utilizes the MIL-PRF-29504/14 and MIL-PRF-29504/15 Termini

Developed and produced by the MIL-PRF-28876 fiber optic connector features low optical insertion loss, repeatability, exceptional strain relief and reliability in harsh environments. This connector is used extensively by the United States Navy in shipboard applications and has been on the United States Government's Qualified Products List (QPL) since 1983.

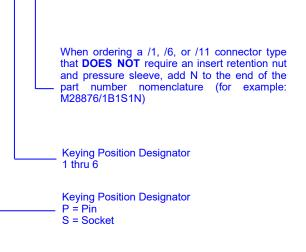


MIL-SPEC CONNECTOR ORDERING NOMENCLATURE

2

					M28	876/7	в
Connec Type	tor		Strain Relief	MIL-S / Nun	SPEC nber		
Wall Mc Wall Mc Un-Line Plug Cc Plug Cc Plug Cc Jam Nu Jam Nu Jam Nu	nnector nnector	tacle tacle tacle tacle		M288 M288 M288 M288 M288 M288 M288 M288	376/2 376/3 376/4 376/5 376/6 376/6 376/7 376/8		
	13 15 22	B C F	# of Cavi	ties	Shell Size	Inse Desigr	
	23		1	4 6 8 8 8	13 15 15 23 23	1 2 1 2 1	2

New Addres



(Omit if No Strain Relief)

Backshell #	Maximum Allowab	le Cable Diamete	r by Shell Size
Designator	13	15	23
1	.285 (7.24)	.500 (12.70)	.866 (22.00)
2	.346 (8.79)	.250 (6.35)	1.00 (25.40)
3	N/A	.375 (9.53)	.600 (15.24)

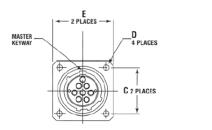
For reference only. Accuracy not guaranteed. Unless otherwise specified, dimensions are in inches and (millimeters).

MIL-PRF-28876 Fiber Optic Connector

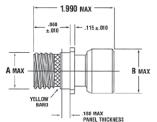
Utilizes the MIL-PRF-29504/14 and MIL-PRF-29504/15 Termini

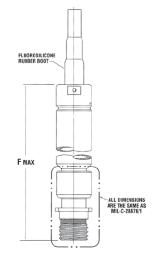
Wall Mount Receptacle

Straight Backshell Configuration



M28876/1

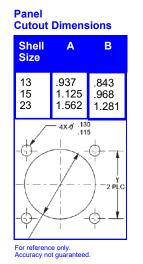




M28876/2

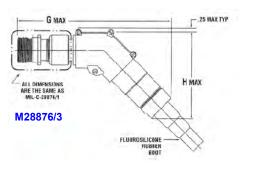
Shell Size	A Max.	B Max.	С	D	E	F Max.	G Max.	H Max.	J Max.	K Max
13	.8750	1.085	.8430	.130 .115	1.158 1.116	6.150	6.250	3.580	4.250	4.250
15	1.062	1.257	.9680	.130	1.278 1.236	6.150	6.500	3.850	4.500	4.500
23	1.500	1.703	1.281	.130 .115	1.738 1.698	6.150	7.500	5.000	5.000	5.000

For reference only. Accuracy not guaranteed. Unless otherwise specified, dimensions are in inches

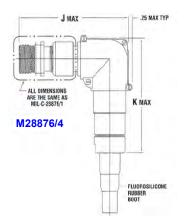


Wall Mount Receptacle

45° Backshell Configuration



Wall Mount Receptacle 90° Backshell Configuration



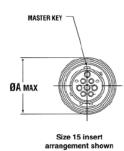
Call 1.757.518.8100 or visit www.kitcofiberoptics.com 1151 Azalea Garden Road, Norfolk, VA 23502 - Fax 1.757.518.9700

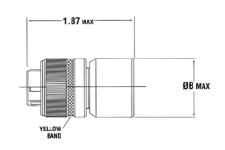
MIL-PRF-28876 Fiber Optic Connector

Utilizes the MIL-PRF-29504/14 and MIL-PRF-29504/15 Termini

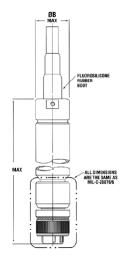
Plug Connector

Straight Backshell Configuration





M28876/6

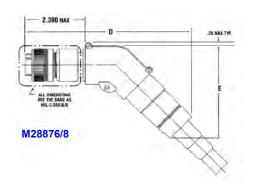


M28876/7

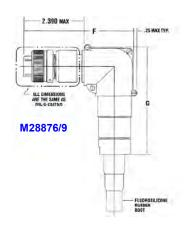
Shell Size	A Max.	B Max.	C Max.	D Max.	E Max.	F Max.	G Max.
13	1.141	1.085	5.960	6.160	3.580	4.190	4.250
15	1.263	1.257	5.960	6.440	3.850	4.440	4.500
23	1.705	1.703	5.960	7.350	5.000	4.850	5.000

For reference only. Accuracy not guaranteed. Unless otherwise specified, dimensions are in inches.

Plug Connector 45° Backshell Configuration



Plug Connector 90° Backshell Configuration



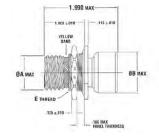


MIL-PRF-28876 Fiber Optic Connector

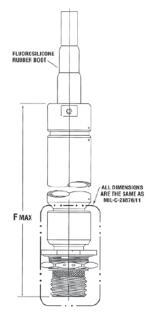
Utilizes the MIL-PRF-29504/14 and MIL-PRF-29504/15 Termini

Jam Nut Receptacle Straight Backshell Configuration





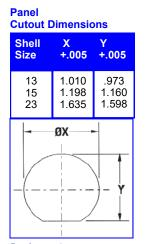
M28876/11



M28876/12

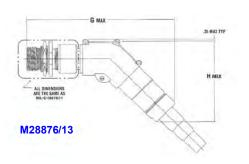
Shell Size	A Max.	B Max.	С	D Hex	E Thread	F Max.	G Max.	H Max.	J Max.	K Max
13	.8750	1.085	1.508 1.485	1.205 1.117	1.000-20	6.150	6.250	3.580	4.250	4.250
15	1.062	1.257	1.680 1.600	1.392 1.358	1.187-18	6.150	6.500	3.850	4.500	4.500
23	1.500	1.703	2.118 2.095	1.829 1.795	1.625-18	6.150	7.500	5.000	5.000	5.000

For reference only. Accuracy not guaranteed. Unless otherwise specified, dimensions are in inches.

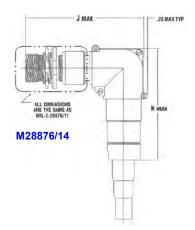


For reference only. Accuracy not guaranteed.

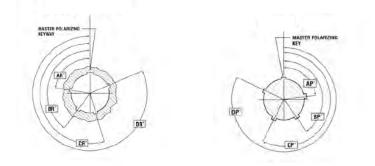
Jam Nut Receptacle 45° Backshell Configuration



Jam Nut Receptacle 90° Backshell Configuration



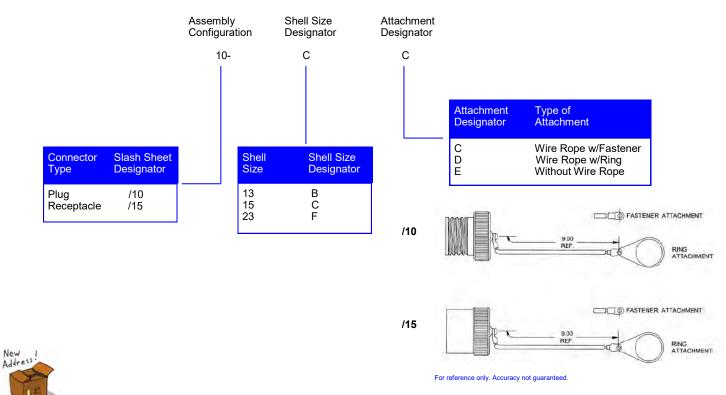
MIL-PRF-28876 Keyway Positions



Shell Size	Key and Keyway Arrangement	AR° or AP°	BR° or BP°	CR° or CP°	DR° or DP°
13	0* 1 2 3 4 5 6	- 95 113 90 53 119 51	- 141 156 145 156 146 141	208 182 195 220 176 184	236 292 252 255 298 242
15 and 23	0* 1 2 3 4 5 6	- 80 135 49 66 62 79	- 142 170 169 140 145 153	- 196 200 200 200 180 197	293 310 244 257 280 272

*0 indicates universal keying position and is available on commercial equivalent connector only.

MIL-PRF-28876 MIL-SPEC Dust Cover Ordering Nomenclature



Call 1.757.518.8100 or visit www.kitcofiberoptics.com 1151 Azalea Garden Road, Norfolk, VA 23502 - Fax 1.757.518.9700

SHIPBOARD

M29504/14 and M29504/15 Termini

MIL-PRF-29504 Fiber Optic Termini

Ceramic Termini MIL-SPEC Ordering Nomenclature

MIL-SPEC Termini		nus Type 15= Socket	TICC Dash#	Crimp Sleeve Option*
M29504/	Y	Υ-	XXXX	С
TICC Da	sh#	TICC	Dash#	
M29504/14 ((Pin)	M29504	/15 (Socket)	Maximum Fiber Diameter
Multimode Sin 4131C 4	glemode 141C	Multimode 4171C	Singlemode 4181C	126.00

For reference only. Accuracy not guaranteed

*The "C" indicates that a crimp sleeve for 2.4mm maximum single channel cable is supplied with the terminus. To e crimp sleeve must be ordered separately

Pressure Seal Termini

Extreme pressure differentials actually enhance sealing effectiveness, rather than adversely affect it as in conventional connectors. Increasing pressure forces the sealing cup against the contact cavity wall, resulting in superior sealing. The front wiping land, a part of each seal, forms a static seal when inserted into the connector body.

Pressure Seal Pin **Pressure Seal Socket**

Alignment Sleeve (Sold Separately)

The alignment sleeve is used to hold the mating ferrule inside the M28876 connector to ensure proper alignment and is the proper sleeve to use with M29504/15 applications.

2.00mm Crimp Sleeve (Sold Separately)

The 1127696-6S is the proper crimp sleeve to use with the 0700-1895 crimp tool on 2.00mm jacketed cable for M29504 and hermaphroditic applications.

Dummy Terminus

The M29504/03-4038 dummy terminus is used to provide a seal if all cavities of an M28876 connector are not being utilized. The M29504/03-4038 is the proper alignment sleeve to use with M29504 applications.

Pressure Seal Dummy Terminus

The 1020626H dummy terminus is used is to provide a watertight seal if all cavities of an M28876 connector are not being utilized in connections where fluid sealing is necessary.

Snap Lock Adapters

Aptiv's innovative Snap Lock miniature, single channel, fiber optic connectors will meet your rugged, space limited, cost efficient design requirements without sacrificing performance. Snap Lock's push/pull coupling design provides an efficient mate/demate feature while maintaining the same high optical performance associated with any multi-channel connector.

In-Line Plug In-Line Receptacle



4567438-126F000H



4567439-126F000H



4569989H

1127696-6S

Part# 4569989H

Part# 4567438-126F000H

Part# 4567439-126F000H



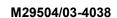
Part# 1127696-6S

Part# M29504/03-4038

Part# 1020626H

Part# 4568515H

Part# 4568516H





1020626H



4568515H









73

Mil-Spec ST Connectors and Adapters, and Dust Caps

The U.S. Navy specifies (for shipboard applications) that QPL (Qualified Products List) ST connectors are to be used on fiber optic cable plant backbones and all cable drops for tactical applications. KITCO Fiber Optics stocks the QPL **MIL-DTL-83522/16-DNX (multimode)** and **MIL-DTL-83522/16-DNY (singlemode)** connectors as well as **MIL-DTL-83522/17-NY (multimode/singlemode)** coupling adapter.

Multimode ST (Non-Locking boot) Singlemode ST (Non-Locking boot) Multimode ST (Locking boot) Singlemode ST (Locking boot) Singlemode/Multimode ST Adapter M83522/16-EN ST Connector Dust Cap Part# 0204-4210 Part# 0204-4220 Part# 0204-4190 Part# M83522/16-ANY Part# 0204-4170 Part# 0705-9825 0204-4210

0204-4220





0705-9825

0200-2637

-

0204-4110

Navy Approved COTS ST Connectors and Adapters

COTS (Commercial Off-the-Shelf) ST Specifications

*While the Navy specifies that the QPL'd M83522/16 ST connector should be used on all fiber optic cable plant backbones and cable drops, there are some situations where the Navy has approved the use of the following commercial connectors and adapters. See the chart below for details.

Multimode ST	Part# 0204-4120		
NSN: 6060-01-485-6592		0204-4120	
Singlemode ST	Part# 0204-4110	She may	
NSN: 6060-01-618-4816		A State	
Singlemode/Multimode ST Adapter	Part# 0204-4070		0204-1060
NSN: 6060-01-569-5341		0200-2640	
ST Bare Fiber Adapter	Part# 0200-2640	0200-2040	
NSN: 6060-01-561-4181			
Singlemode ST-LC Adapter	Part# 0200-2637	Charrent	0204-4070
NSN: 6060-01-602-8675		harren	
Singlemode SC-ST Adapter	Part# 0204-1060	and	
NSN: 6060-01-539-3529		And a state of the	a mela

QPL vs. Navy Approved Commercial ST Connectors

- 1. QPL ST connectors are to be used on all fiber cable plant backbones.
- 2. QPL ST connectors are to be used on all cable drops for tactical applications.
- 3. Navy approved COTS, Commercial ST connectors may be used on cable drops for non-tactical applications.
- 4. Navy approved COTS, Commercial ST connectors may not be mated to the QPL ST connectors with the stiffer spring constant (such as at the shock mounted rack patch panel).
- 5. Navy approved COTS, Commercial ST connectors may be used to mate with adapters on commercial interface cards which includes Network Interface Cards (NIC).
- 6. ST connectors are not to be used on the cabinet exterior and for other external connectors on tactical applications. MIL-PRF -2876 multiple termini connectors are to be used for this application.
- 7. Since the QPL ST has been know to break off or shear the adapter tabs (pins) on plastic or softer metal ST adapters, they should not be used on these types of commercial interfaces. The Navy approved COTS commercial ST should be used instead.
- 8. Navy approved COTS commercial ST connectors may be used to mate with equipment and patch panels mounted to the interior of internal or "shock isolated" cabinets for tactical applications.
- 9. Navy approved COTS commercial ST connectors are not to be used to mate with equipment and patch panels mounted to the interior of in "non-shock isolated" cabinets for tactical applications.

COTS Termini and Crimp Sleeves

Commercial termini can be used for multimode or singlemode applications and have the same fit, form and function as the MIL-PRF-29504 termini with the exception that the commercial pins and sockets can only be used in non-tactical applications such as those found in NAVSEA's Pierside Connectivity drawings 7325759, 7325760, 7325762 and 7325763. Termini are not supplied with crimp sleeves.

Please specify desired crimp sleeve.

COTS Ceramic Pin Termini COTS Ceramic Socket Termini 3.0mm Crimp Sleeve 3.0mm Crimp Sleeve

Part# 4569994-126F000H Part# 4569995-126F000H Part# 4567761H Part# 4569486H



0204-6350

0204-6355

0200-2481

0204-6341

Telefer I a l'ellerer

Navy Approved COTS SC and LC Connectors

PULL PROOF VS NON-PULL PROOF SC AND LC CONNECTORS

•Pull Proof SC and LC connectors are designed for loose structured cables that do not allow the ferrule to move (create an optical disconnect) if the cable/fiber is pulled. This is accomplished by crimping the crimp sleeve to the connector housing and cable. The SC and LC connectors are usually found at electronic ports.

•Non-Pull Proof SC and LC connectors are designed for tight structured cable (mil-spec fiber) to allow the ferrule to move with the cable under spring tension. The crimp sleeve is crimped to the barrel of the connector that is attached to the ferrule within a spring (similar to the ST connector design). The SC and LC connectors are usually found at the passive connection points in the cable plant.

COTS (Commercial Off-the-Shelf) SC and LC Specifications

The TIA (Telecommunications Industry Association) has accepted the SC (Subscriber Connector) and the LC (Lucent Connector) as the standards for the telecommunications industry. Consequently, electronics that have the ממיני וידי SC and LC interface can be found aboard naval vessels. The SC (TIA 604-3) and LC connectors below have been chosen by the Navy as the approved connector to connect to this commercial adapter interface.

Multimode SC (Non-Pull Proof), 2.00mm boot Singlemode SC (Non-Pull Proof), 2.00mm boot Multimode LC Gen II (Non-Pull Proof), 2.00mm boot Singlemode LC Gen II (Non-Pull Proof), 2.00mm boot Part# 0204-6341 Multimode LC (Pull Proof), 2.00mm boot Singlemode LC (Pull Proof), 2.00mm boot Multimode Duplex LC Gen II (Non-Pull Proof) 2.00mm boot Singlemode Duplex LC Gen II (Non-Pull Proof) 2.00mm boot

Part# 0204-6350 Part# 0204-6355 Part# 0200-2481 Part# 0204-6330 Part# 0204-6335 Part# 0204-6348



..........

0204-6335



0204-6348





Call 1.757.518.8100 or visit www.kitcofiberoptics.com 1151 Azalea Garden Road, Norfolk, VA 23502 - Fax 1.757.518.9700



Technical Services

KITCO's Technical Services Team was a logical outgrowth to our industry training expertise and sets the standard for fiber optic connectivity support. We have extensive experience with fusion and mechanical splicing, shipboard cable termination and Blown Optical Fiber (BOF) installation. Our ETA certified technicians can provide expert on-site assistance for a wide variety of circumstances, ranging from an after-hours emergency to a scheduled SHIPALT upgrade or installation. We have performed installation, repair, alteration and testing support for: CVNs, DDGs, LPDs, LCCs, CGs, SSNs, SSG (2nd Generation), and LCSs. In addition to the various classes of ships, we have performed repairs, alterations, terminations, splicing and testing on the following systems: ACDS, ADMACS/ISIS, ADS, APS, ARCI, ASW (VC-TSC), ATWCS, BEWT, BFTT, BGPHES, CASS/OMS, CCS. CDL-N, CEC, CSTS, DCQ, ECS, FODMS, GCCS-M, GCS, GEDMS, GPS, IBS, ICAS, IPDS, ISNS, IVN, JSIPS-N, NATO, NAVMACS, NAVSSI, NITES, NSSMS,NTCSS, RAIDS, RAM, SASWCS, SIPS, SSDS, SSTD, TAMPS, TESS, TIDS, TMS, TSMs, TSS and VLS. Our technicians have responded to CASREPs, most recently to Jebal Ali, UAE, and performed installation support, troubleshooting, and system inspections for SPAWAR, NAVSEA and local TYCOMS.

As of March 2016, our technicians have completed all eight modules of the NAVSEA 8477552A, Navy Shipboard Fiber Optic Training Certification Program. KITCO's Technical Service Team is prepared to respond to your fiber optic requirements anytime, anywhere.

KITCO Technical Service teams also have experience in shore based installation support. We have performed termination, fusion splicing and testing for the U.S. Senate building, Fort Story Army base, Dam Neck Naval Station, Little Creek Amphibious Base, Norfolk Operational Base, Naval Base Pearl Harbor and Dam Neck Naval Station. Our technicians are familiar with civilian fusion splicing requirements and test in accordance with best industry standards.

Our significant experience in the field allows us to perform scheduled jobs under contract as well as to respond to any emergency situations that may arise. We offer a wealth of knowledge and state-of-the-art termination and test equipment to go along with our technical service project managers and technicians. We believe doing the job correctly the first time will not only reinforce our excellent reputation but augment the value offered to our customer by consistently meeting both time and budget constraints.

Installation Services

- Project Management
- Logistics Support Material Control
- Scheduling Resources Coordination with Other Trades
- Budget Constraints On Time Under Budget
- Reporting
 - Daily Report General Reporting Condition Found Completion Report Objective Quality Evidence Test Results Cable Mapping Image Capturing Failure Mode Analysis Archiving
- BOF Fiber Installation (Certified Technicians) General Cable Sumitomo Cable Furcation to Splice Trays or Connectors
- Terminations Exceeding Specifications set forth in (Certified Technicians) 2042C NSL 009, 123
 - NSI-009-123 Industry (TIA EIA)
 - Field Testing LS/PM (Light Source/Power Meter) OTDR (Optical Time Domain Reflectometer) Image Capturing (via FO Probes) Cable Mapping Custom Testing as Required
- Cable Repair
 Fusion Splicing Re-Terminations
 - Trouble Shooting



TECHNICAL SERVICES

Design Services

- Complete Interconnect Solutions Conventional and BOF (Blown Optical Fiber)
- Connectivity Design Services Connectors Cable Assemblies (Internal to Rack) Installation Planning
- Consultation of both Material and Component Selections
 - Design of custom components Strain reliefs Packaging Backshells Connectors
 - Assemblies
- Certifications

DCAA Compliant Accounting AS9100D and ISO 9001:2015 Certified (Virginia Beach only) Seaport-e

Certified Fiber Optic Training

Our training division was created to share our broad industry knowledge, and our hands-on training and advanced certification programs have become the hallmarks of our superior reputation. Our trainers have strong credentials including advanced industry certifications and substantial field experience. We have trained thousands of students worldwide on terminating, splicing and testing fiber systems. Our main training facility is located at our headquarters in Virginia Beach, Virginia, and a west coast presence serves San Diego and the surrounding area. Additionally, with our established mobile training services, we have the ability to train at your desired location - anywhere in the world - customizing and tailoring our courses to meet your training requirements.

NAVSEA and Military

NAVSEA training is mandatory for any person that currently is or has the potential to perform Navy Shipboard fiber optic installations. These personnel include (but not limited to) supervisors, fiber optic QA inspectors, installers/technicians employed by: Ship Builders, SUPSHIP, and Government/Contracted Installation/Repair Teams, AIT's, Ship/ Planning Yards, OSR's, RMC's, FMA's, ISEA'S, and Industrial Activities. All personnel that currently are or have the potential of performing Navy shipboard fiber optic installations in any form (e.g., pulling fiber, installing connectors, installing fiber optic interconnection boxes, testing fiber optic links, etc.) shall obtain Navy shipboard fiber optic training from a training organization included on the Certified Fiber Optics Trainers List (CFOTL).

These modules are created and provided by the Certified Organization and are in accordance with the training curriculum requirements, as specified in Section 5 of NAVSEA Drawing 8477552. Any organization responsible for performing fiber optic installations on new construction, alterations, or repairs of ships, whether public or private are required to attend certified training from a Certified Fiber Optic Trainer company maintained by the NSWCDD Fiber Optics Section. KITCO Fiber Optics is pleased to announce we are the first approved Certified Fiber Optic Training Company to offer this training.

In order to more effectively offer this training, KITCO has bundled certain complimentary modules such that multiple modules are presented in a course format

KITCO develops curriculum and provides training world-wide for the U.S. Armed Forces. KITCO is the only company certified by NETC (Naval Education Training Command) to meet the requirements to train Sailors. Over the last decade our KITCO instructors have worked closely with shipyard and Navy personnel terminating and testing fiber optic topologies aboard U.S. Navy ships and submarines. In addition, our instructors collaborated on the design of termination and testing equipment currently specified in MIL-STD-2042B and MIL-STD-2042C sections 5 and 6 (the standard governing the use of fiber on U.S. Navy ships). Using this experience, we provide the only commercially available shipboard training course that teaches fiber principles in strict adherence to Navy standards, and we are working closely with the U.S. Army and Marine Corps to develop battlefield maintenance and fiber optic support training.

- NAVSEA Fiber Optic Installer Training
- NAVSEA Fiber Optic Termination Training
- NAVSEA Fiber Optic Cable Installer Training
- NAVSEA Fiber Optic Installer and BOF Training
- NAVSEA Supervisor and Quality Assurance (QA) Training
- Certified Military Shipboard Training
- Shipboard 38999 Connector Training
- Hermaphroditic Connector Training
- BOF (Blown Optic Fiber) Installation Training
- Military Aviation Technician's Training
- Tactical Fiber Optic Training



Commercial

We are proud to be one of the nation's premier providers of certified commercial fiber optic training. Our courses are industry recognized and approved for certifications by 3M and KITCO. Industry standards including those of the Telecommunications Industry Association (TIA) and the National Electrical Code (NEC) are incorporated into KITCO's courses. Students are offered the option of taking the Electronics Technicians Association (ETA) Certified Fiber Optic Installer (CFOI) and the Certified Fiber Optics Technician (CFOT) exams.

- Certified Technician Training
- ETA Re-Certification/Refresher Training
- ETA Certification Training

At KITCO we will meet your custom training needs by tailoring any of our courses to meet your training requirements for delivery at your place or ours. While we normally conduct our courses using KITCO provided tools and test equipment, we can also train using your equipment if so desired.



Train with the Most Advanced Equipment



Supporting our Warfighters by providing premier fiber optic systems and equipment for the harshest and most critical strategic military initiatives



Tools & Tool Kits
 Test Cables (MQLs)
 Custom Cable Assemblies
 Certified Training
 Technical Services
 And More



5269 Cleveland Street, Virginia Beach, VA 23462 · Phone: (757) 518-8100 · Fax: (757) 518-9700 www.kitcofiberoptics.com

2019 KITCO Fiber Optics. All rights reserved.